FERTILIZER USE IN SOUTH ASIA

J. C. Katyal and M. N. Reddy

National Academy of Agricultural Research Management, Hyderabad, India

Keywords: Fertilizer, demography, cropland, irrigation, crop-nutrient

Contents

- 1. Introduction
- 1.1. Geographical Setup
- 1.2. Demography
- 1.3 Cropland and Soil Fertility
- 2. Fertilizer use in South Asia
- 2.1 Consumption and production
- 2.2 NPK consumption pattern
- 2.3 NPK product profile
- 3. Elements of fertilizer use in South Asia
- 3.1 Irrigation
- 3.2 Price and non-price factors
- 3.3 Crop-nutrient specificity
- 4. Fertilizer use and sustainability of agriculture
- 4.1 Area expansion
- 4.2 HYVs and irrigation
- 4.3 Fertilizers
- 4.3.1 Efficiency of use
- 5. Conclusions
- Bibliography

1. Introduction

1.1. Geographical Setup

As per the South Asian Association for Regional Cooperation (SAARC), the South Asia Region comprises of seven countries: India, Pakistan, Bangladesh, Sri Lanka, Nepal, Bhutan and Maldives. Contrary to this delineation, conventional statistics on the state of agriculture and agriculture-dependent population include India, Pakistan, Bangladesh, Sri Lanka and Nepal to designate South Asia Region (FAO, 1999). Hence, merely on the grounds of their relatively small geographical area and their small agriculture-dependent populations, Bhutan and Maldives are excluded from the preview of this report on the South Asia Region.

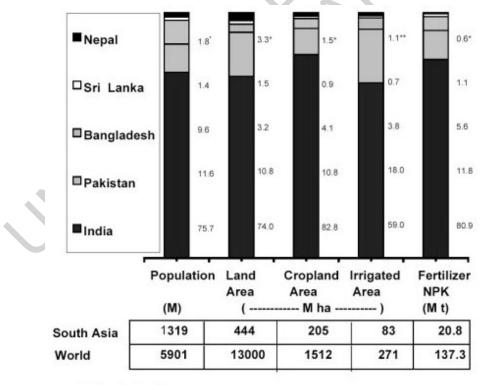
1.2. Demography

In 1998, 1319 million (M) people inhabited South Asia (UNDP, 1998). With 3.5% of the world area and 22% of the world population this region remains very densely populated (297 persons/km²) (Figure 1). It is predicted (UNDP, 1998) that relative to 1998, by 2020 the population of South Asia will be enhanced by a further 460 million

people—a gain of 35%. Presently, 25% of the inhabitants are poor and an equal number is food insecure (FAO, 1999). Another important feature of the South Asian population is that the majority (almost 70%) is village based. With the possible exception of Sri Lanka, for two out of three workers agriculture is the source of employment.

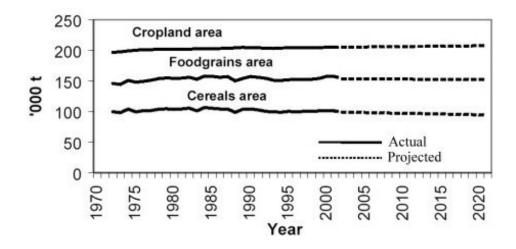
1.3 Cropland and Soil Fertility

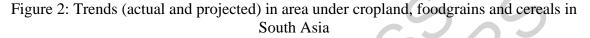
South Asia occupies a total land area of 444 million hectares (M ha). Of this, in 1998 (since annual statistics on agriculture are spread over two partial years, in this report a Julian year, say 1998, corresponds partially to 1998 and 1999), 205 M ha was devoted to cropland (Figure 2). Thus, with 13.5% of the world's cropped area and 22% of the population, South Asia has a food gap to fill (c. 4 M tons extra food per annum). Additionally, burgeoning population in future will necessitate more intensive use of a relatively fixed cropland area (Figure 2). This is likely to leave less opportunity time for land to rejuvenate, typically when devoted to arable farming. Then poor small and marginal farmers, who dominate agriculture in South Asia, have few options except to raise food crops in quick succession and that too with non-commensurate use of restorer inputs (like fertilizers). Hence, depletion in soil fertility is expected to accelerate further. So serious is going to be the threat to soil fertility that among various constraints to sustainable productivity, we believe that it will overtake all others in extent and intensity.



^{(* : % ; ** :} Actual)

Figure 1: Distribution of population, total, cropland and irrigated area and fertilizer consumption in countries of South Asia, and the world ,1998





As is common with area-expansive traditional farming methods, soil fertility constraints acan be alleviated by organic manure additions and by strengthening of soil biological practices.

However, the nutrient depletion problem with intensive agriculture is so severe that it may not be practical to cover all of it with these low and uncertain approaches alone.

Synthetic fertilizers with their instant ability to refurbish depleted nutrients in appropriate quantities and forms have come to be recognized as a key component of sustainable soil fertility management.

Not only that, it is the enhanced use of fertilizers (along with irrigation water and seeds of high-yielding varieties) that provided the foundations of the so-called Green Revolution in South Asia and elsewhere.

While there is no doubt about the role of fertilizer in raising crop productivity, concerns have been expressed on their declining efficiency i.e., units of additional economic yield per unit of fertilizer nutrient (Figure 3). A falling efficiency heralds greater loss of fertilizer nutrients.

This makes fertilizer use economically more prohibitive. Typically, small and marginal farmers are hit hard. Moreover, inefficient use of fertilizers is liable to produce adverse effects on the environment, since lost nutrients either pollute the hydrosphere or the biosphere.

Environmental pollution arising from the use of fertilizers is a matter of serious concern because of its links with global warming (nitrous oxide triggered), ecological harm (eutrophication) and health hazards (nitrate or heavy metal related). This dark side of fertilizers casts doubts on the sustainable development of agriculture involving their use.

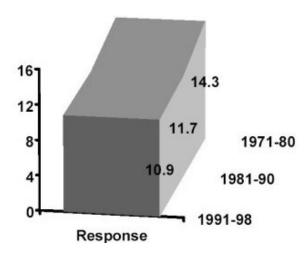
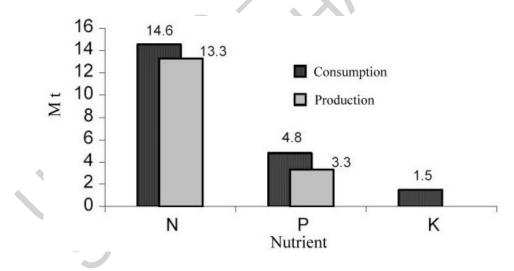


Figure 3: Marginal response to NPK (kg foodgrain / kg NPK) in South Asia

Bearing in mind the aforementioned concerns, the fertilizer use situation is reviewed for the South Asia region. The role of fertilizers—weighed and balanced as blessings (yield enhancing effect) and banes (environmental risks)—in sustainable development of agriculture forms the central theme of this article.

2. Fertilizer Use in South Asia



2.1 Consumption and production

Figure 4: Consumption and production of N, P and K in South Asia, 1998

In 1998, South Asia used 20.8 M tons of fertilizer nutrients (in this article, unless otherwise specified, fertilizer, fertilizer nutrients or NPK means sum of N, P_2O_5 , and K_2 O). This is about 15% of the fertilizers consumed worldwide (137.3 M tons) (Figure 1). On an overall basis, 80% of the fertilizers consumed are produced locally. However, wide distortions surface when nutrient-wise production or consumption data are reviewed (Figure 4). Currently, 91% N and 70% P are of indigenous origin. In contrast, the entire consumption of 1.5 M tons of K_2O is met through imports.

Over the years, fertilizer nutrient use (crop area times rate of fertilizer NPK application ha⁻¹) has increased steadily (Figure 5).

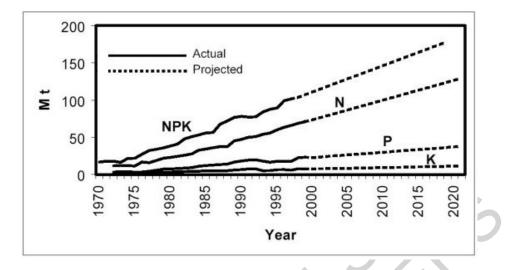


Figure 5: Trends (actual and projected) consumption of fertilizer (NPK) in South Asia

From 1971 to 1998, in South Asia it multiplied fourfold. However, vitiated by crop area variations, total fertilizer consumption data do not allow comparisons between countries on the adequacy of fertilizer use and crop productivity. Intensity of use (kg NPK ha⁻¹ annum⁻¹), on the other hand, is a more acceptable index of nutrient consumption and crop productivity.

Currently, intensity of fertilizer use ranges between 41 (Nepal) and 141 (Bangladesh) kg NPK ha⁻¹ annum⁻¹ (Figure 6). Since 1971, the linear growth rate in intensity of fertilizer use (3.3 kg NPK ha⁻¹ year⁻¹) has been higher than any other region or the world as a whole. So phenomenal has been the rise in fertilizer use intensity, which otherwise lagged behind the world until 1994, that South Asia has emerged as the leader since then (see Figure 7). Its 1998 average consumption of 102 kg NPK ha⁻¹ year⁻¹ was more by 3, 10 and 20 kg NPK ha⁻¹ year⁻¹ than that in developing and developed countries and world, respectively.

2.2 NPK consumption pattern

The proportion of N, P and K comprising the 102 kg NPK ha⁻¹ is not equally shared among the three nutrients. This is not unexpected, since neither the requirements of diverse crops for these nutrients are uniform nor is their deficiency in soils universal. Not necessarily tuned to crop needs, but generally in accordance with the extent and intensity of deficiency in soils, N use far exceeds that of P and more typically of K. In 1998, respective consumption of N, P and K corresponded to 71, 23 and 8 kg ha⁻¹.

Expressed in terms of N:P:K ratio, currently N and P use is, about nine and three times higher than that of K. A continuing tilt towards N fertilization rather than P and K (Figure 5) is expected to influence soil fertility, crop yields and quality and the sustainability of agriculture in the long run. Although we do not subscribe to an assumed ideal NPK ratio of 4:2:1 (NAAS, 1996), we do believe that widening in the

ratio of NPK is against the tenets of balanced fertilization (equalizing supply of all nutrients and their offtake with a high yielding crop) and thus a matter of concern for sustainable development of agriculture. For example, in India, the drop-off in response, accompanied by declining growth rates in production and productivity, is considered to be largely a result of unbalanced nutrition leading to multiplication of nutrient deficiencies. On this count, the situation in other countries of the region is no exception (NFDC, 1998). Currently, NPK use ratio is widest in Nepal (49:18:1) and narrowest in Sri Lanka (2.3:0.6:1).

- -
- -
- -

TO ACCESS ALL THE **24 PAGES** OF THIS CHAPTER, Visit: http://www.eolss.net/Eolss-sampleAllChapter.aspx

Bibliography

Akbar Razia (Tr.) (2000) Nuskha Dar Fanni-Falahat (The Art of Agriculture). Agri-History Bulletin No. 3. Asian Agri-History Foundation, Secunderabad, AP, India

Arputharaj C. and Rajagopalan R. (1988) Study of consumption of fertilizers in Tamil Nadu. Agricultural Situation in India 43 (60): 535-537.

Bajwa M. S., Singh Bijay and Singh Parminder (1993) Nitrate pollution in groundwater under different systems of land use. In Proceedings of the First Science Congress, National Academy of Agricultural Sciences, New Delhi, India. pp 223-230

Bhumbla D. R. (1992) Balanced fertilizer use and food grain production in India. In Proceedings of a Symposium on Balanced fertilizer Use for Increasing Food Grain Production in Northern States (Dev G. ed.). Potash and Phosphate Institute of Canada, India Program, Gurgaon, Haryana, India. pp 4-13.

Brinkman R. (1998) Fertilizers, food production and food security. In 11th International World Fertilizer Congress Gent, Belgium (van Cleemput O., Haneklaus, S., Hofman G., Schnug E. and Vermoesen, A. eds.). International Scientific Center for Fertilizers, Braunschweig, pp 10-21.

Byerlee D. and Siddique A. (1990) Sources of growth in wheat yields in Pakistan's Punjab. Economics Program, CIMMYT 1990. CIMMYT, Mexico.

DeDatta S. K. (1981) Principles and Practices of Rice Production. John Wiley and Sons, New York, NY, USA.

DeDatta S. K., Fillery I. R. P., Obcemea W. N. and Evangelista R. C. (1987) Floodwater properties, nitrogen-15 balance in a calcareous lowland rice soil. Soil Science Society America Journal 51: 1355-1362.

Desai G. M. 1986 Policies for growth in fertilizer consumption: the next stage. Economic and Political Weekly in (India) 21 (21):928-933.

Deolalikar A. B. and Vosti S. A. (1993) The demand for inputs and the supply of output in Pakistan: estimating a fixed-effects, distributed-lag model for wheat farmers. Pakistan development Review 32(4): 751-769.

FAI (2000) Fertilizer Statistics 1999-2000. The Fertilizer Association of India, New Delhi, India.

FAO (2000) FAO Statistical Data Base. On line apps.fao.org/page/collections. Food and Agriculture Organization of the United Nations, Rome, Italy.

FAO (1999) The State of Food Insecurity in the World. Food and Agricultural Organization of the United nations, Rome, Italy.

FADINAP (1980) Marketing, distribution and use of fertilizers in Pakistan (Revised and updated version). A Report by the Fertilizer Advisory, Development and Information Network for Asia and the Pacific. ESCAP, Bangkok, Thailand.

Fenn L. B., Matocha J. E. and Wu E. (1982) Substitution of ammonium and potassium for added calcium in reduction of NH3 loss from surface applied urea. Soil Science America Journal 46: 771-776.

Fenn L. B. and Richards J. (1986) NH3 loss from urea acid adducts surface applied soils. Fertilizer Research 9: 265-275.

Flinn J. C. and Shakya P. B. (1985) A tobit analysis of the adoption and use rates of fertilizer on wheat in eastern Tarai of Nepal. Indian Journal of agricultural economics 40: 52-58.

Huq Shriful (2000) Bangladesh: review of its fertilizer development and trade potentials. Agro-chemicals News in Brief XXIII (1): 24-29.

Humphreys E., Muirhead W. A., Melhuish F. M., White R. J., Chalk P. M. and Douglas L. A. (1987) Effect of time of urea application on combine-sown calrose rice in Southeast Australia. 2. Mineral nitrogen transformations in the soil-water system. Australian Journal Agricultural Research 38: 113-127.

Jeebe Manfred (1999) Fertilizer market development in Nepal. Agro-chemicals News in Brief XXII (4): 20-30.

Jha D. and Sarin R. (1984) Fertilizer Consumption and Growth in Semiarid Tropical India – A District Level Analysis. Research Bulletin # 9. International Crops Research Institute for Semiarid Tropics, Patancheru, AP, India.

John P. S., Buresh R. J., Pandey R. K., Prasad B. and Chua T. T. (1989) Nitrogen-15 balances for urea and neem coated urea applied to lowland rice following two cowpea cropping systems. Plant Soil 120: 233-241.

Katyal J. C. (1989) Fertilizer use and impact on environment. In Proceedings FAI Annual Seminar Fertilizer and Agriculture Economy. pp S IV/2 (1-8). Fertilizer Association of India, New Delhi, India.

Katyal J. C., Singh Bijay, and Buresh R. J. (1987) Efficient nitrogen use as affected by urea application and irrigation sequence. Soil Science America Journal 51: 366-370.

Katyal J. C. (1993) Processes and patterns of N loss, environmental concerns and new developments in N fertilizers. Proceedings Indian National Science Academy B 59 (3 and 4): 183-196.

Katyal J. C. and Gadalla A. M. (1990a) Fate of urea-N in floodwater. I. Relation with total N loss. Plant Soil 121: 21-30.

Katyal J. C. and Gadalla A. M. (1990b) Fate of urea-N in floodwater. II. Influence on N use efficiency and grain yield response of rice. Plant Soil 121: 31-39.

Katyal J. C. Reddy K. C. K (1997) Plant nutrient supply needs: rainfed food crops. In Proceedings symposium Plant Nutrient Needs, Supply, Efficiency and Policy Issues: 2000-2025 (Kanwar J. S. and Katyal J. C. eds.). pp 91-113. National Academy of Agricultural Sciences, New Delhi, India.

Lohani S. N. (1995) Role of price, technology, and infrastructure in the development of Nepalese Rice Economy. Philippine University, Los Banos College, Laguna, Philippines.

Malla P. B. (1982) The economics of rice farming in Dhanusha district, Nepal: production and technology adoption. Universiti Pertanian Malaysia, Serdang, Selangor, Malayasia.

Martinez A., Diamond R. B. and Dhua S. P. (1983) Agronomic and economic evaluation of urea placement on sulfur coated urea for irrigated paddy in farmers' fields in eastern India. IFDC P-4. International Fertilizer Development Center, Muscle Shoals, ALA, USA.

Mohammad T. (1995) Pakistan – fertilizer production, distribution and consumption. Agro-chemicals News in Brief XXIII (3): 24-30.

Mohanam T. C. (1990) Determinants of fertilizer use in Tamil Nadu: an analysis. Agricultural Situation

in India 45 (6): 387-395.

Moraghan J.T., Rego T. J. and Buresh R. J. (1984) Labeled nitrogen fertilizer research with urea in the semiarid tropics 3. Field studies on Alfisol. Plant Soil 82: 193-203.

Mudahar M. S. and Hignett T. P. (1981) Energy and Fertilizers Policy and Economic implementations. IFDCT-20. International Fertilizer Development Center, Muscle Shoals, Ala, USA.

NAAS (1996) Agricultural Scientists' Perceptions on Plant Nutrient Needs, Supply, Efficiency and Policy Issues: 2000-2025. National Academy of Agricultural Sciences, New Delhi, India.

NFDC (1998) Fertilizer Review 1998-99. NFDC publication 3/2000. Government of Pakistan, Planning and Development Division, National Fertilizer Development Center, Islamabad, Pakistan.

Orr A., Alam E. S. and Islam A. S. M. N. (1991) Farmwes' fertilizer management for irrigated rice: the case of the Ganges Kobadak Project. Bangladesh Journal of Agricultural Economics 14 (1): 37-52.

Parmar, M. T. (1979) Fertilizer use in drylands in Gujarat state. In Proceedings of the FAI Annual Seminar. pp AGS/6, 65-78, The Fertilizer Association of India, New Delhi, India.

Prasad R (1990) Effective nitrogen management. In FAI Seminar Fertilizer Scene in Nineties. pp SVI 2/1-8. Fertilizer Association of India, New Delhi, India.

Purakayastha T. J. and Katyal J. C. (1998) Evaluation of compacted urea fertilizers with acid and nonacid producing chemical additives in three soils varying in pH and cation exchange capacity. I. NH3 volatilization. Nutrient Cycling Agroecosystems 51: 107-115.

Quasem M. B. and Hussain M. (1979) Fertilizer use in two selected areas of Bangladesh. Bangladesh Development Studies (Bangladesh), Dhaka, Bangladesh.

Ranaweera N. F. C. (1985) An analysis of the problems in the transfer of technology of high yielding rice varieties in Sri Lanka. International Seminar Workshop on 'Applied Agricultural Research and Development for Small Farms'. Los Banos, Laguna, Philippines.

Randhawa N. S. and Velayutham M. (1989) Fertilizer and soil fertility research needs in the nineties with special reference to semiarid tropical India. In Proceedings of a Colloquium on Soil Fertility and Fertilizer Management in Semiarid Tropical India (Christianson C. Bruce ed.). pp 129-135. International Fertilizer Development Center, Muscle Shoals, ALA, USA.

Rattan R. K., Datta S. P., Saharan N. and Katyal J. C. (1997) Zinc in Indian Agriculture: a forward look. Fertilizer News 42 (12): 75-94.

Sharma A. K. (1993) Price and non-price factors in the growth of fertilizer use after green revolution. Journal Indian School of Political Economy 5(3): 507-518.

Singh Bijay, Singh Yadvinder, Sekhon G. S., Follett R. F. and Wierenga, P. J. (1995) Journal of Contaminant Hydrology 20: 167-184.

Sundaravadivelu P. R. (2000) Review of fertilizer situation in South Asia. Agro-chemicals News in Brief XXIII (2): 14-18.

Tandon H. L. S (1997) Organic resources: an assessment of potential supplies, their contribution to agricultural productivity and policy issues for Indian agriculture from 2000 to 2025. In Proceedings of Symposium on Plant Nutrient Needs, Supply, Efficiency and Policy Issues: 2000-2025 (Kanwar J. S. and Katyal J. C. eds.). pp 15-28. National Academy of Agricultural Sciences, New Delhi, India.

Tandon H. L. S. and Narayan Pratap (1990) Fertilizers in Indian Agriculture. Fertilizer Development and Consultation Organization, New Delhi, India.

Tomar S. S. and Parmar B. S. (1993) Evolution of Agrochemicals in India – An Overview. A special publication for participants of CASAFA – ISSS – TWAS Workshop on Integration of Natural and Man Made Chemicals for Sustainable Agriculture in Asia. Indian Agricultural Research Institute, New Delhi, India.

UNDP (1998) World Population 1998, United Nations Department of Social and Economic Affairs, Population Division (on line document, undp.org/popin/wdtrends/p98/p98pwld.txt).

Vlek P. L. G. and Byrnes B. H. (1986) The efficiency and loss of fertilizer N in lowland rice. Fertilizer research 9: 131-147.

Vlek P. L. G. and Craswell E. T. (1979) Effect of nitrogen sources and management on ammonia volatilization losses from flooded rice soil systems. Soil Science Society Journal 43: 352-358.

Yahanpath and Agrawal, (1985) Determinants of fertilizer consumption in the rice sector of Sri Lanka: a macro analysis. Quarterly Journal of International Agriculture (Germany F. R.) 24: 268-278.

Zia M. S., Aslam M. and Gill M. A. (1992) Nitrogen management and fertilizer use efficiency for lowland rice in Pakistan. Soil Science and Plant Nutrition 38 (2): 323-330

Zia M. S. (1987) Nitrogen sources and placement for irrigated rice. International Rice Research Newsletter 12(3):51.