# MEDICINAL AND AROMATIC PLANTS - AUSTRALIA

#### Ian E. Cock

Biomolecular and Physical Sciences, Nathan Campus, Griffith University, 170 Kessels Rd, Nathan, Brisbane, Queensland 4111, Australia. Environmental Futures Centre, Nathan Campus, Griffith University, 170 Kessels Rd, Nathan, Queensland 4111, Australia.

This volume is dedicated to my father, Ted Cock, who passed away during the preparation of this manuscript. He will be missed.

**Keywords:** Australian plants, medicinal plants, aromatic plants, ethnopharmacology, phytochemical, pharmacological screening.

## Contents

- 1. Medicinal and Aromatic Plants Australia
- 1.1. Natural Plant Medicines Worldwide A Historical Perspective
- 1.2. Phytochemicals of Therapeutic Significance
- 1.3. Nitrogen Containing Compounds (Alkaloids)
- 2. Australian Plant Evolution
- 2.1. Australian Medicinal Plant Use
- 3. Some Useful Australian Medicinal Plants
- 3.1. Eucalyptus Species
- 3.2. Melaleuca Species
- 3.3. Leptospermum Species
- 3.4. Eremophila Species
- 3.5. Backhousia citriodora
- 3.6. Callistemon Species
- 3.7. Acacia Species
- 3.8. Scaevola spinescens
- 3.9. Pittosporum phylliraeoides
- 3.10. Duboisia myoporoides
- 3.11. Planchonella Species
- 3.12. Petalostigma Species
- 4. Current Investigations of Australian Medicinal Plants
- 4.1. Plant Selection
- 4.2. Screening for Pharmaceutical Usefulness
- 5. Toxicity, Cross reactivity and the Safe Use of Medicinal and Aromatic Plants
- 6. Conclusion
- Glossary
- Bibliography

**Biographical Sketch** 

#### Summary

Plants contain a myriad of natural compounds which exhibit important bioactive properties. These compounds may provide alternatives to current medications and

afford a significant avenue for new drug discovery. As a result of geographic isolation, Australia is home to a large variety of unique and distinct flora not found elsewhere in the world. Due to the harsh conditions seen in many parts of Australia, plants have developed unique survival methods and phytochemicals specific to the environmental conditions they inhabit and may hold the key to the treatment of many diseases and medical conditions. Herbal medicines have played an important role in the health, culture and traditions of Australian Aboriginal people prior to the arrival of Europeans. Much of our understanding of the medicinal potential of Australian native plants is from accounts of Aboriginal ethnopharmacology. However, traditional Aboriginal knowledge of plants as therapeutics is disappearing as the Aboriginal culture merges into main stream society and the passing of oral traditions between each generation diminishes. Given the diverse nature of the flora present and the diminishing traditional knowledge, Australian plants remain relatively unstudied and it is surprising more research has not been done.

Much of our understanding of Australian medicinal plants is fragmented. With the exception of Lassak and McCarthy's book "Australian Medicinal Plants" and various early colonial texts (such as the 1889 work "The Useful Plants of Australia" by Maiden) which describe Aboriginal and early colonial ethnopharmacologies, most information is scattered throughout various scientific journals and government reports. Whilst readily available to scientific researchers in this field, much of this information is difficult to obtain for interested lay persons. Furthermore, the Lassak and McCarthy and the Maiden texts deal almost exclusively with our understanding of Australian ethnopharmacology and little understanding of phytochemistry and bioactivity mechanisms is provided. This volume builds on these ethnopharmacological reports and summarizes the current knowledge of Australian medicinal and aromatic plants. The ethnopharmacologies of various groups, from Aborigines, to early colonial settlers, to later migrant ethnopharmacologies are explored and tabulated as quick reference sources. Knowledge of Australian medicinal plants phytochemistry and mechanisms of action are also summarized, particularly where relating to the aromatic Australian plants (e.g. Eucalypts, Melaleukas, Leptospermums etc). This volume also provides an introduction to current scientific studies into Australian medicinal plants (with specific examples) and some of the techniques used in the hopes of stimulating interest and further studies in this field.

# 1. Medicinal and Aromatic Plants - Australia

#### 1.1. Natural Plant Medicines Worldwide - A Historical Perspective

Plants have a long history of being used for a wide variety of purposes including food, clothing, shelter, tools, weapons, and as therapeutic agents. Before the advances of modern medicine, civilizations confronted with illness and disease discovered a wealth of useful therapeutic agents from within the plant and fungi kingdoms. Knowledge of these medicinal preparations and of their toxic potential was passed down through generations by oral tradition and sometimes recorded in herbal literature. The earliest records outlining mans usage of plant medications are more than 6000 years old. Sumerian clay tablets (4000 BC) detail 1000 medicinal plants and plant remedies (Afzal and Armstrong, 2002; Levetin and McMahon, 2003). The Pun-tsao, a Chinese record of

thousands of herbal cures dates to 2500 BC. The Hippocratic Corpus (a collection of medical texts of herbal remedies) by Greek physician Hippocrates was recorded in the late fifth century BC and the Roman writings De Materia Medica by Dioscorides, document more than 600 plant species with medicinal value (Levetin and McMahon, 2003). These records have more value than merely as an anthropologic or archaeological. They provide an understanding of ancient plant medicinal preparations, some of which are currently still in use.

Many developing cultures (particularly Asian and African) have assimilated herbal medicine into their primary modality of health care (Farnsworth et al., 1985) and herbal medications remain an important component of their medicinal systems. By documenting and practicing traditional medicine these cultures have accumulated comprehensive ethnobotanical data and improved their skills over time. Today, Ayurvedic medicine is still commonly practiced within India with an estimated 85% of Indians still using crude plant formulations for the treatment of various diseases and ailments (Kamboj, 2000).

Even allopathic/Western medicine practiced in developed countries owes much to our understanding of plant based remedies. Table 1 lists some commonly used allopathic drugs derived from plants. The listed drugs have widespread medicinal uses including as analgesics, central nervous system stimulants/depressants, anti-malarial drugs, antiseptics, anti-tumor and anti-cancer agents, cardiac drugs, cholesterol lowering agents, anti-diabetic agents, as well as psychoactives. This is merely a sampling of current plant derived pharmaceuticals and serves only to illustrate the importance of herbal derived medicines and semi-synthetic drugs derived from purified phytochemicals to allopathic medicine. Indeed, it has been estimated that approximately 25% of all prescription drugs currently in use are originally derived from plants (Hostettmann and Hamburger, 1993; Newman et al., 2000; Walsh, 2003). Furthermore, approximately 75% of new anticancer drugs marketed between 1981 and 2006 are derived from plant compounds (Newman et al., 2000).

Acetyldigoxin	Colchicine	Khellin	Rotenone
Adoniside	Convallotoxin	Lanatosides A, B, C	Rotundine
Aescin	Curcumin	Lobeline	Salicin
Aesculetin	Cynarin	Lovostatin	Santonin
Agrimophol	Danthron	Morphine	Scillarin A
Ajmalicine	Deserpidine	Neoandrographolide	Scopolamine
Allantoin	Deslanoside	Noscapine	Sennosides A & B
Allyl isothiocyanate	Digitalin	Ouabain	Silymarin
Andrographolide	Digitoxin	Papain	Stevioside
Anisodamine	Digoxin	Phyllodulcin	Strychnine
Anisodine	Emetine	Physostigmine	Teniposide

Arecoline	Ephedrine	Picrotoxin	Tetrahydropalmatine
Asiaticoside	Etoposide	Pilocarpine	Theobromine
Atropine	Gitalin	Podophyllotoxin	Theophylline
Berberine	Glaucaroubin	Protoveratrines A & B	Trichosanthin
Bergenin	Glycyrrhizin	Pseudoephedrine	Tubocurarine
Bromelain	Gossypol	Quinine	Valepotriates
Caffeine	Hemsleyadin	Quisqualic Acid	Vincamine
(+)-Catechin	Hydrastine	Rescinnamine	Xanthotoxin
Chymopapain	Hyoscamine	Reserpine	Yohimbine
Cocaine	Kainic Acid	Rhomitoxin	Yuanhuacine
Codeine	Kawain	Rorifone	Yuanhuadine

Table 1. Plant derived drugs commonly used in allopathic medicine.

As a result of geographic isolation, Australia is home to a large variety of unique and distinct flora not found elsewhere in the world. Due to the harsh conditions seen in many parts of Australia, plants have developed unique survival methods specific to the environmental conditions they inhabit. Australian Aborigines had developed a good understanding of the botany in their local areas and have used a variety of plant medicines to help maintain their health for approximately 40, 000 years (Barr et al., 1993; Lassak and McCarthy, 2006). However, traditional Australian Aboriginal knowledge of plants as therapeutics is disappearing as the Aboriginal culture merges into main stream society and the passing of oral traditions between each generation diminishes (Lassak and McCarthy, 2006). Given the diverse nature of the flora present and the diminishing traditional knowledge, Australian native plants remain relatively unstudied and it is surprising more research is not being undertaken. There is a very real need to document the traditional usage of Australian native and indigenous plants before this knowledge is permanently lost.

This volume aims to document and summarize the current understanding of Australian aromatic and medicinal plants and to stimulate further research in this field. Before undertaking a description of the usage of Australian native plants, it is necessary to understand the classes of phytochemicals present in plants and the divergent evolution that has resulted in Australia's high degree of endemic species. Many of these species live in extremely harsh environments, making them candidates for scientific examination.

# **1.2.** Phytochemicals of Therapeutic Significance

Plants have evolved to synthesize an extremely diverse range of chemical compounds known as secondary metabolites. These secondary metabolites have no apparent role in primary plant growth or development processes, are often unique to plants from a single species and increase during times of high stress such as drought, fire and bacterial infection (Taiz and Zeiger, 2006). Many of these compounds exhibit anti-microbial, anti-oxidant, cytotoxic and other medicinally useful properties (Taiz and Zeiger, 2006). These activities can be attributed to the presence of a variety of phytochemical constituents, which can be divided into three main chemically distinct groups: terpenes, phenolics and nitrogen containing compounds (alkaloids).

The nomenclature and classification of secondary metabolites can be confusing. In many instances, properties common to the three major classes overlap (e.g. a phenolic compound may contain nitrogen, making it both a phenolic compound and an alkaloid). Proanthocyanidins are examples of tannins (phenolic compounds) which contain nitrogen and are found in Australian *Acacia* species. Similarly, terpenes present within the essential oils from a variety of Australian plant species (e.g. Eucalyptus and Melaleuca species) may be considered both terpenes and phenolics as they structure their five carbon atoms into phenolic rings.

## 1.2.1. Terpenes

Terpenes or terpenoids are formed by the union of five carbon elements (isoprene units) (Figure 1) to form more complex biomolecules.

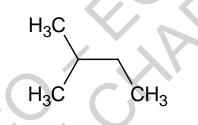


Figure 1. The structure of isoprene, the basic unit of terpenes and terpenoids.

The union of two isoprene units forms a monoterpene. Examples of well known monoterpenes include limonene (lemon oil) (Figure 2a) and menthol (peppermint oil) (Figure 2b) which provide defense against potential predators and are sometimes used as food flavoring agents (Taiz and Zeiger, 2006). Monoterpenes can undergo further modification to form sesquiterpenes (15 carbon units), diterpenes (20 carbon units) and polyterpenes (many carbon units).

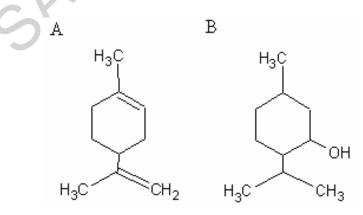


Figure 2. The chemical structure of (a) limonene and (b) menthol.

Terpenes are toxins which act as feeding deterrents to many plant feeding insects and mammals and are relatively insoluble in water (Taiz and Zeiger, 2006). Pyrethroids for example, are a class of terpenes which exhibit toxicity as well as insecticidal and antimicrobial activities. They occur in the leaves and flowers of Chrysanthemum species (Taiz and Zeiger, 2006). They are often used as a component of insecticides due to their low persistence in the environment and negligible toxicity to mammals (Taiz and Zeiger, 2006). Recent research has shown that some terpenes are only produced and emitted from the plant after insect feeding has begun (Taiz and Zeiger, 2006). These substances may have no effect on the insects that stimulated their production, but increase resistance to future attack, or they may attract predatory and parasitic insects which in turn kill the plant feeding insects (Taiz and Zeiger, 2006).

Many Australian plants contain mixtures of terpenes known as essential oils. In particular, the essential oils of members of the family Myrtaceae (Eucalypts, Melaleucas, Leptospermums and Callistemons) are known to be particularly rich in terpenes. These plants, their medicinal uses and their phytochemistry will be described separately in more detail in later sections of this volume. The terpene containing essential oils of these plants add a characteristic odor and flavor to plant foliage and some therefore may be used as food flavoring agents. Some essential oils possess a broad spectrum of anti-microbial activities and may be used to fight against pathogens (Deininger, 1984; Manohar et al., 2000).

## **1.2.2. Phenolic Compounds:**

Phenolic compounds are secondary metabolites that contain a phenol group (Figure 3).

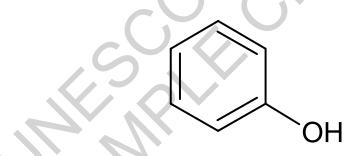


Figure 3. A phenolic ring, the primary building block of a phenolic compound.

Phenolic compounds include a variety of different sub-classes including tannins, flavones, isoflavones, flavonols, anthocyanins, coumarins, chalcones and phytoelaxins (Figure 4). In plants, phenolic compounds act as a defense mechanism against herbivores and pathogens, attract pollinators, absorb UV radiation, minimize oxidative stress and reduce the growth of nearby competing plants (allelopathy) (Taiz and Zeiger, 2006).

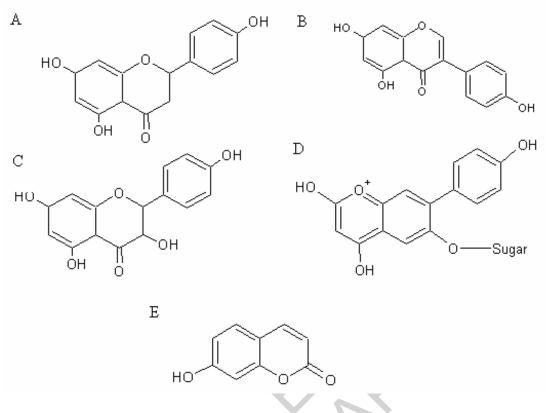


Figure 4. Structure of (a) Flavones, (b) Isoflavones/Isoflavonoids, (c) Flavonols, (d) Anthocyanins, and (e) Coumarins.

The function of phenolic compounds varies greatly. Flavones and flavonols (Figure 4a and 4c) are present in the leaves of all green plants and protect them from UV damage by absorbing light in the shorter wavelengths (Taiz and Zeiger, 2006). Anthocyanins (Figure 4d) are pH dependent colored flavonoids which attract pollinators (Taiz and Zeiger, 2006) whilst isoflavones/isoflavonoids (Figure 4b) exhibit strong antimicrobial activity (Taiz and Zeiger, 2006). Isoflavones and isoflavonoids have also been identified for use in the treatment of a wide range of health conditions such as menopause, cardiovascular disease, cancer and osteoporosis (Yen et al., 2008).

Tannins may act as general toxins that reduce growth and survival of many herbivores when added to their diet (Taiz and Zeiger, 2006). Tannins inhibit the growth of many fungi, yeast, bacteria and viruses and have also been suggested as anti-carcinogens (Scalbert, 1991). Tannic acid and propyl gallate inhibit food borne, aquatic and off-flavor-producing micro-organisms (Scalbert, 1991). In contrast, foods containing tannins (e.g. tea tannins) are regularly consumed by humans and have been shown to promote health rather than hinder it (de Mejia et al., 2009).

Phytoalexins are antibiotics produced by plants when under stress. They exhibit strong antimicrobial activity and are generally undetectable before initial infection. They are synthesized very rapidly after microbial attack and accumulate around the site of infection (Taiz and Zeiger, 2006). Phytoalexins from different plant families can be produced as different secondary metabolites e.g. Capsidiol (from pepper and tobacco; Figure 5a) is a sesquiterpene whilst resveratrol (from grape skin; Figure 5b) is an

isoflavonoid. Because of its structural resemblance to estrogen, resveratrol exhibits agonistic and antagonistic activities towards the estrogen receptor and it has been suggested that resveratrol could reduce localized estrogen production in breast cancer cells (Wang et al., 2006). Resveratrol also displays chemo-preventive activity by inhibiting, delaying or reducing carcinogenesis (Signorelli and Ghidoni, 2005).

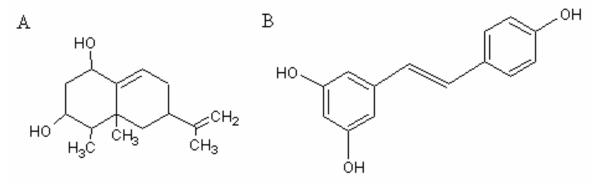


Figure 5. Chemical structures of (a) Capsidiol and (b) Resveratrol.

The interaction of several flavonoids with ATP-binding cassette (ABC) transporters such as P-glycoprotein (Di Pietro et al., 2002), multi drug resistance associated protein 1 (Leslie et al., 2001), and Breast Cancer Resistance Protein (BCRP) (Zhang et al., 2004) (which are believed to limit the intracellular accumulation of cytotoxic agents in cancer cells when over expressed) have been reported. These same flavonoids have been shown to modulate breast cancer resistance protein BCRP on a transcriptional level in Caco-2 and MCF-7 cells (Ebert et al., 2007). The flavonoid, acacetin-7-o-b-D-galactopyranoside from *Chrysanthemum morifolium* was found to be active towards HIV by inhibiting HIV replication (Hu et al., 1994).

Many Australian plants are known to contain high levels of phenolic compounds. These plants, their medicinal uses, and their phytochemistry will be described in more detail in later sections of this volume.



Visit: http://www.eolss.net/Eolss-sampleAllChapter.aspx

#### **Bibliography**

Abd-El-Nabi OM, (1992), Antimicrobial activity of *Acacia nilotica*. *Journal of Ethnopharmacology*, 37, 77–79. [This study reports on the antibacterial activity of *Acacia nilotica* fruit aqueous extracts against a range of bacterial species, thus validating north African ethnopharmacologies].

Adam P, (1992), *Australian rainforests*. Clarendon Press, Oxford, UK. [A review of the development of rainforest plants in Australia and divergent evolution from other species found in other areas of Gondwana].

Adesogan EK, Okunade AL, (1979), A new flavone from *Ageratum conyzoides*. *Phytochemistry*, 18, 1863-1864. [This study reports on the isolation and structural identification of a novel flavones from *Ageratum conyzoides*. The study also describes the synthesis of the flavone].

Afzal M, Armstrong D, (Ed), (2002), Oxidative stress Biomarkers and Antioxidant Protocols. *Methods in Molecular Biology*, 186, 293-299. [This report provides a historical context for medicinal plant usage internationally].

Ahmad M, Ahmad W, Khan S, Zeeshan M, Obaidullah Nisar M, Shaheen F, Ahmad F, (2008), New antibacterial pentacyclic triterpenes from *Myricaria elegans* Royle. (tamariscineae). *Journal of Enzyme Inhibition and Medicinal Chemistry*, 23, 6, 1023-1027. [This study reports on the isolation and structural identification of 6 antibacterial pentacyclic triterpenes from *Myricaria elegans* methanolic extracts. Antibacterial activity was screened against 6 bacterial species and the structure of antibacterial components was examined with a variety of spectral techniques including NMR, EIMS, IR]

Akhtar MS, Khan QM, (1985), Studies on the effect of *Acacia arabica* fruits (kikar) and *Caralluma edulis* roots (Chung) on blood glucose levels in normal and alloxan-diabetic rabbits. Pakistan *Journal of Agricultural Science*, 22, 252–259. [This study reports on the anti-diabetic effect of *Acacia arabica* fruits and *Caralluma edulis* roots on blood glucose levels in diabetic rats].

Ali M, (1998), Antimicrobial metabolites from Australian Acacia. PhD thesis, University of Western Australia. [A comprehensive examination into the isolation of antimicrobial metabolites of various Australian Acacia species].

Allen KL, Molan PC, Reid, GM, (1991), A survey of the antibacterial activity of some New Zealand honeys. Journal of Pharmacy and Pharmacology, 43, 817-822. [This study reports on the antibacterial activity of a variety of monofloral honeys (including Leptospermum scoparium) against Staphylococcus aureus].

Andro MC, Riffaud JP, (1995), *Pygeum africanum* extract for the treatment of patients with benign prostatic hyperplasia a review of 25 years of published experience. *Current Therapeutic Research*, 56, 796–817. [An epidemiological examination of the usage of *Pygeum africanum* extract for the treatment of patients with benign prostatic hyperplasia. The pharmacology, mechanism of action and toxicology are also reviewed].

Aplin TEH, Cannon JR, (1971), Distribution of alkaloids in some Western Australian plants. *Economic Botany*, 25, 366-380. [This study reports on the chemistry, particularly relating to alkaloid composition, of plants native to Western Australia].

Arias ME, Gomez JD, Cudmani NM, Vattuone MA, Isla MI, 2004, Antibacterial activity of ethanolic and aqueous extracts of *Acacia aroma* Gill. Ex Hook et Arn. *Life Sciences*, 75, 191-202. [This study reports on the antibacterial activity of *Acacia aroma* ethanolic and aqueous extracts against a broad panel of bacterial species, thus validating Argentinian ethnopharmacological usage].

Bailey FM, (1909), A comprehensive catalogue of Queensland Plants. Government Printer, Brisbane, Australia. [An early review of plants of the Queensland region, particularly those used by either Aborigines or by early European settlers as medicines. This is particularly interesting in a historical context].

Bailey FM, (1883), *The Queensland Flora*. Government Printer, Brisbane Australia. [An early review of plants of the Queensland region, particularly those used by either Aborigines or by early European settlers as medicines. This is particularly interesting in a historical context].

Bailey FM, (1881), Proceedings of the Linnean Society of N.S.W., 5, 1. [An early review of Australian plants, particularly those used by either Aborigines or by early European settlers as medicines. This is particularly interesting in a historical context].

Barr A, Chapman J, Smith N, Wightman G, Knight T, Mills L, Andrews M, Alexander V, (1993), Traditional Aboriginal medicines in the Northern Territory of Australia by Aboriginal communities of the Northern Territory. Conservation Commission of the Northern Territory, Darwin. [A review of the plants traditionally used as medicines in the Northern Territory of Australia. This report is a good starting point for understanding Northern Territory regional Aboriginal ethnopharmacology]. Bishop PO, Field G, Hennessy BL, Smith JR, (1958), Action of D-lyserginic acid diethylamide on lateral geniculate synapses. *Journal of Neurophysiology*, 529-549. [This study reports on the mechanism of action of D-lyserginic acid. It serves to illustrate the importance and impact of natural medicines, particularly in a historical context].

Bisset NG, (1989), Arrow and dart poisons. *Journal of Ethnopharmacology*, 1989: 25: 1–41. [A review of plant toxins (particularly curare) used in hunting. The chemistry and bioactivity is explained].

Bisset NG, (1992a), Curare. In: *Alkaloids: Chemical and Biological Perspectives*, 8, Pelletier WS (Ed), Springer, Berlin, 3–150. [A review of plant toxins, particularly curare, examining the chemistry and bioactivity of the compound].

Bisset NG, (1992b), War and hunting poisons of the New World. Part 1. Notes on the early history of curare. *Journal of Ethnopharmacology*, 36, 1–26. [A review of plant toxins (particularly curare) used in hunting. The chemistry and bioactivity is explained].

Blackburne ID, Park RJ, Sutherland MD, (1972), Terpenoid chemistry XX. Myoporone and dehydromyoporone, toxic furanoid ketones from *Myoporum* and *Eremophila* species. *Australian Journal of Chemistry*, 25, 1787-1796. [This study reports on the chemical characterisation of toxic terpenes from *Eremophila* species].

Bonney N, (1994), Native Plant. In Bonney, N., Miles, A. (Eds.), *Uses of Southern South Australian Plants*. Tantanoola, Australia. [A general review of the ethnobotanical uses of South Australian plants].

Borsboom AC, (2005), *Xanthorrhoea*: A review of current knowledge with a focus on *X. johnsonii* and *X. latifolia*, two Queensland protected plants-in-trade. Environmental Protection Agency, Queensland. [This review focuses on conservation of these 2 endemic Australian species. It is of more use for biologists than biochemists/toxicologists/ethnopharmacologists/natural product scientists].

Brooker SG, Cambie RC, Cooper RC, (1987), *New Zealand medicinal plants*. Reed Books, New Zealand. [A review of the plants of New Zealand with medicinal uses/potential. This is a good starting point in understanding medicinal plants of New Zealand, especially *Leptospermum scoparium*].

Brophy JJ, Goldsack RJ, Bean AR, Forster PI, Lepschi BJ, (1991), Leaf essential oils of the genus *Leptospermun* (Mytaceae) in Eastern Australia. Part 5, *Leptospermum continentale* and its allies. *Flavor and Fragrance Journal*, 14, 98-104. [A review of the essential oils and the known phytochemical components of plants of the genus Leptospermum. Whilst the emphasis is on species from eastern Australia, this review is also valuable in understanding the phytochemistry of other species].

Brophy JJ, Lassak EV, Toia RF, (1985), The steam volatile leaf oil of *Eucalyptus pulverulenta*. *Planta Medica*, 2, 170-171. [This study examines the chemistry of the essential oil of *Eucalyptus pulverulenta* leaves].

Bulow-Olsen A, Just J, Liddle MJ, (1982), Growth and flowering history of *Xanthorrhoea johnsonii* Lee (Liliaceae) in Toohey Forest Queensland, *Botanical Journal Linnean Society*, 84, 195–207. [This is a useful publication for understanding the biology of *Xanthorrhoea johnsonii*. The emphasis is on the Toohey Forrest region of Brisbane, although the biological examinations are also relevant for plants in other regions].

Bushfoods, http://naturalcancertreatment.org/content/view/17/35/, cited 30 March 2010. [This site contains annecdotal evidence of the medicinal properties (especially anti-cancer properties) of the Australian plant *Scaevola spinescens*. It is associated with and administered by a marketer of teas of this plant. The site contains testimonies of cancer patients who use the plant].

Bylka W, Matlawska I, Pilewski NA, (2004), Natural flavonoids as antimicrobial agents. *Journal of the American Neutraceutical Association*, 7, 2, 24-31. [A review of the potential of flavonoids as antimicrobial agents. The chemistry and bioactivity of flavonoids is examined].

Cambie RC, Ser NA, Kokubun T, (1997), Heartwood constituents of *Planchonella vitiensis*. *Biochemical Systematics and Ecology*, 25, 7, 677-678. [This study examines and characterizes some of the phytochemicals of *Planchonella vitiensis* heartwood].

Campbell A, (1973), Pharmacy of Victorian Aborigines. *Australian Journal of Pharmacy*, 54, 894-900. [This is a general review of the ethnopharmacology of Aborigines from the Victorian region of Australia].

Carr A, (1998), Therapeutic properties of New Zealand and Australian tea trees (*Leptospermum* and *Melaleuca*). *New Zealand Pharmacy*, 18, 2. [This publication reviews the therapeutic properties of *Leptospermum* and *Melaleuca* species from Australia and New Zealand. It is particularly interesting for its examination of *L. scoparium*].

Cattermole PJ, (2000), *Building Planet Earth: Five Billion Years of Earth History*. Cambridge University Press, Cambridge, UK. [This is a comprehensive examination of the geological events which shaped the world, resulting in the differing environmental conditions and biodiversity in different regions of the world].

Charleston DS, Kfir R, Dicke M, Vet LEM, (2006), Impact of botanical extracts derived from *Melia* azedarach and Azadirachta indica on populations of *Plutella xylostella* and its natural enemies: A field test of laboratory findings. *Biological Control*, 39,105–114. [This study reports on insecticidal activity of *Melia azedarach* and *Azadirachta indica* extracts against cabbage moths].

Chopra CS, White DE, Melrose GJH, (1965), Triterpene compounds-VIII: The constitution of phillyrigenin. *Tetraherdron*, 21, 2585-2592. [An early study into the phytochemical components of *Pittosporum phyllorides*. The triterpenoid phyillyrigenin is identified as being produced from hydrolysis of saponins].

Citoglu G, Tanker M, Gumusel B, (1998), Antiinflammatory effects of lycorine and haemanthidine. *Phytotherapy Research*, 12, 2005–2006. [This study reports on the anti-inflammatory activity of the alkaloids lycorine and haemanthidine from *Sternbergia clusiana*].

Clarke PA, (1987), Aboriginal uses of plants as medicines, narcotics and poisons in southern South Australia. *Journal of the Anthropological Society of South Australia*, 25, 3-23. [An anthropological account of the uses of plants as medicines in southern Australia].

Cleland JB, Johnston, TH, (1939), Aboriginal names and uses of plants in the Northern Flinders Ranges. *Transactions of the Royal Society of South Australia*, 63, 172-179. [An account of Aboriginal medicinal plants which explains the names used by Aborigines and relates them to the taxonomic classification of the time. This publication is interesting in a historical context].

Cock IE, (2008), Antibacterial activity of selected Australian native plant extracts, *The Internet Journal of Microbiology*, 4, 2. [This study reports on the antibacterial activity of a variety of Australian native plants against a panel of microbial agents].

Cock IE, Kalt FR, (2010a), A Modified MS2 Bacteriophage Plaque Reduction Assay for the Rapid Screening of Antiviral Plant Extracts. *Pharmacognosy Research*, 2, 4, 221-228. [This study reports on the development of an antiviral bioactivity assay. The antiviral activity of the Australian plant *Scaevola spinescens* is also evaluated].

Cock IE, Kalt FR, (2010b), Toxicity evaluation of *Xanthorrhoea johnsonii* leaf methanolic extract using the Artemia franciscana bioassay, *Pharmacognosy Magazine*, 6, 23, 166-171. [This study reports on the toxicity of the Australian native plant *Xanthorrhoea johnsonii*. Particularly interesting is the apparent anesthetic activity of the extracts].

Cock IE, Mohanty S, (2011), Evaluation of the antibacterial activity and toxicity of *Terminalia ferdinandia* fruit extracts, *Pharmacognosy Journal*, 3, 20, 72-79. [This study reports on the antibacterial activity and toxicity of the Australian native plant *Terminalia ferdinandia* against a panel of microbial agents].

Cook J, (1777), *A Voyage Towards the South Pole and Round the World*. Strahan and Cadell, London, UK. [The journal of Captain James Cook, published in 1777, chronicling his voyage of 1770 to Australia. This publication is interesting in a historical context].

Coria C, Almiron W, Valladares G, Carpinella C, Luduena F, Defago M, Palacios S, (2008), Larvicide and oviposition deterrent effects of fruit and leaf extracts from *Melia azedarach* L. on Aedes aegypti (L.) (Diptera : Culicidae). *Bioresource Technology*, 99, 8, 3066-3070. [This study reports on the lavicidal and insect deterrant activity of *Melia azedarach* fruit and leaf extracts against mosquitos].

Craig WA, (1998), Pharmacokinetics/pharmacodynamic parameters: rationale for antibacterial dosing of mice and men. *Journal of Clinical Infectious Diseases*, 26, 1-12. [This study examines the antimicrobial

effects of pyrrolizidine alkaloids (isolated from *Heliotropium subulatum* extracts) against both fungal and bacterial species].

Cribb AB, Cribb JW, (1981), *Wild medicine in Australia*. Collins Publications, Sydney, Australia. [A comprehensive review of the medicinal plants of Australia. This publication is a general review and is easily understood by interested lay persons].

Culvenor CCJ, (1967), Tumor-inhibitory activity of pyrrolizidine alkaloids. *Journal of Pharmaceutical Sciences*, 57, 7, 1075-1272. [An early study examining the activity of pyrrolizidine alkaloids. This is interesting not only for the bioactivity studies, but also for historical context].

Davis C, Ward W, (2003), Control of Chalkbrood disease with natural products. Rural Industries Research and Development Corporation, Canberra, Australia. [This study examines the antimicrobial effects of natural products against the fungus which causes Chalkbroods disease in bees. This study was useful for its identification of *Leptospermum petersonii* as providing useful products to control this disease].

Deininger R, (1984), *Neves aus der Terpenf or schung. Excerpta phytotherapeutika*. Lectures of the Medical Congress, Firma Klosterfrau, Berlin, Germany. [This study examines the antimicrobial activity of essential oils and their components].

Delaquis PJ, Stanich K, Girard B, Mazza G, (2002), Antimicrobial activity of individual and mixed fractions of dill, cilantro, coriander and eucalyptus essential oils. *International Journal of Food Microbiology*, 74, 101-109. [This study examines the antimicrobial activity of essential oils of Eucalypt species and their components].

de Mejia EG, Ramirez-Mares MV, Puangpraphant S, (2009), Bioactive components of tea: Cancer, inflammation and behavior. *Brain Behavior and Immunity*, 23, 6, 721-731. [This study examines the useful medicinal bioactivity of components of *Camellia sinensis*. Mechanisms of cancer prevention by the phytochemical components are examined. This publication is a good starting point for understanding the anticancer properties of tea].

Di Pietro A, Conseil G, Pérez-Victoria GM, Dayan G, Baubichon-Cortay H, Trompier D, Steinfels E, Jault JM, de Wet H, Maitrejean M, Comte G, Boumendjel AA, Mariotte AM, Dumontet C, McIntosh DB, Goffeau A, Castanys S, Gamarro F, Barron D, (2002), Modulation by flavonoids of cell multidrug resistance mediated by P-glycoprotein and related ABC transporters, *Journal of Cellular and Molecular Life Sciences*, 59, 307 - 322. [This study examines the interactions between flavonoids and protein components in cancer. Mechanisms of cancer prevention by the flavonoids phytochemical components are examined].

Djoukeng JD, Abou-Mansour E, Tabacchi R, Tapondjou AL, Bouda H, Lontsi D, (2005), Antibacterial triterpenes from *Syzygium guineense* (Myrtaceae). *Journal of Ethnopharmacology*, 101, 283-286. [This study examines the antibacterial bioactivities of isolated triterpenes from *Syzygium guineense*].

Dweck AC, (1997), The past, present and future of botanicals – a scientific overview. Plenary lecture, International Federation of Societies of Cosmetic Chemists, Budapest, Hungary. [A comprehensive examination of medicinal natural products and their potential for new drug discovery].

Dweck PM, (2001), *Medicinal Natural Products: A Biosynthetic Approach*. 2<sup>nd</sup> ed, Wiley, Chinchester. [A comprehensive examination of medicinal natural products and their biosynthesis].

Ebert B, Seidel A, Lampen A, (2007), Phytochemicals Induce Breast Cancer Resistance Protein in Caco-2 Cells and Enhance the Transport of Benzo[a]pyrene-3-sulfate. *Journal of Toxicological Sciences*, 96, 2, 227 - 236. [This study examines the treatment of breast cancer with phytochemical components].

Egawa H, Tsutsui O, Tatsuyama K, Hatta T, (1977), Antifungal substance found in leaves of Eucalyptus species. *Experientia*, 33, 889-890. [This study examines the antifungal substances found in Eucalyptus leaves. It serves to illustrate how field observations can lead to species selection for bioassay studies].

El Bardai S, Wibo M, Hamaide MC, Lyoussi B, Quetin-Leclercq J, Morel N, (2003), Characterisation of marrubenol, a diterpene extracted from *Marrubium vulgare*, as an L-type calcium channel blocker. *British Journal of Pharmacology*, 140, 1211-1216. [This study utilizes perfused frog heart to examine the effects of cardiac glycosides from *Marrubium vulgare*, as calcium channel blockers].

Elliot WR, Jones D, (1982), *The Encyclopedia of Australian plants, Vol 2*. Lothian Publishing Company Pty Ltd, Melbourne, Australia. [A generalized listing of Australian plants together with their characteristics and growth requirements].

Everist SL, (1978), Botanical affinities of Australian poisonous plants, in *Effects of Poisonous Plants on Livestock* (Eds Keeler RF, Van Kampen KR, Lynn LJ), Academic Press, London, 93–100. [This report examines the toxic effects of *Xanthorrhoea johnsonii* in cattle].

Ewert AJ, (1930), *Flora of Victoria*. Melbourne University Press, Melbourne, Australia. [An early examination of the plants of south east Australia. This publication is interesting in a historical context].

Fabricant DS, (2001), The Value of Plants Used in Traditional Medicine for Drug Discovery. Environmental Health Perspectives. *Reviews in Environmental Health*, 109, 1, 69-75. [A review of the importance of ethnopharmacology for new medicine development. This provides a historical context and examples of natural products in drug design].

Farnsworth NR, Akerele O, Bingel AS, Soejarto DD, Guo Z, (1985), Medicinal plants in therapy. *Bulletin of the World Health Organisation*, 63, 965–981. [A review of the importance of ethnopharmacology for new medicine development. This provides a historical context and examples of natural products in drug design].

Felton GW, Donato KK, Broadway RM, Duffet SS, (1992), Impact of oxidized plant phenolics on the nutritional quality of dietary protein to a noctuid herbivore *Spodoptera exigua*. *Journal of Insect Physiology*, 38, 277 - 285. [An examination of the antioxidant mechanisms of phenolics phytochemicals].

Fessenden RJ, Fessenden JS, (1982), *Organic Chemistry*, 2nd edn., Willard Grant Press, Boston, MA, USA. [This is an organic chemistry text, explaining structural elements, reaction pathways and physical and chemical characteristics of organic chemicals].

Fitzgerald JS, (1964), Alkaloids of the Australian Leguminosae. III. The occurrence of phenylethylamine derivatives in *Acacia* species. *Australian Journal of Chemisrty*, 17, 160–162. [This study reports on the charcaterisation of phenylethylamine derivative alkaloids from various Acacia species].

Fradin MS, Day JF, (2002), Comparitive eficiacy of insect repellants against mosquito bites. *New England Journal of Medicine*, 347, 1, 13-18. [A comparison of the anti-insecticidal properties of various repellants, including Eucalyptus components].

Foley W, Lassak E, (2004), The potential of bioactive constituents of Eucalyptus foliage as non-wood products from plantations. Publication no. 04/154, Rural Industries and Development Corporation, Australia. [A comprehensive review of the phytochemistry of Eucalyptus leaves].

Furey ML, Drevets WC, (2006), Antidepressant efficacy of the antimuscarinic drug scopolamine - A randomized, placebo-controlled clinical trial. *Archives of General Psychiatry*, 63, 10, 1121-1129. [This study reports on the anticholinergic/anaesthetic activity of the alkaloid scopolamine from *Duboisia myoporoides*].

Geleijnse JM, Launer LJ, Van der Kuip DAM, Hofman A, Witteman JCM, (2002), Inverse association of tea flavonoid intake with incident myocardial infarction: the Rotterdam study. *American Journal of Clinical Nutrition*, 75, 880-886. [An examination of the cardioprotective effect of tea flavonoids].

Gentry AH, (1993), Tropical forest biodiversity and the potential for new medicinal plants. In *Human Medicinal Agents From Plants*. Balandrin MF, Kinghorn AD (Eds), American Chemical Society, Washington DC, USA, 13-24. [A review of the medicinal potential of plants. This is useful as an overview of the potential of phytochemicals].

Gentry GA, Aswell JF, (1975), Inhibition of herpes simplex virus replication by araT. *Virology*, 65, 1, 294-296. [This study describes a method of determining antiviral activity by a plaque reduction assay].

Ghazanfar SA, (1994), *Handbook of Arabian medicinal plants*. CRC Press, Boca Raton, Florida, USA. [A comprehensive review of the plants used in traditional Arabian medicinal systems].

Ghisalberti EL, (2004), The Goodeniaceae. *Fitoterapia* 75, 5, 429-46. [A comprehensive review of plants of the genus Goodeniaceae. This is useful in understanding the biology, phytochemistry and bioactivity of *Scaevola spinescens*].

Gildemeister E, Hoffmann F, (1961), *Die Aetherischen Oele*, 7, Academie Verlag, Berlin, Germany. [This report provides a historical context for medicinal plant usage internationally].

Gilman EF, (1999), *Calistemon rigidus*, Fact sheet FPS-93. Environmental Horticulture Department, Institute of Food and Agricultural Sciences, University of Florida, USA. [This publication examines the invasive nature of introduced *Calistemon rigidus* in the USA].

Goddard C, Kalotas A, (1988), *Punu-Yankunytjatjara plant use*. Angus and Robertson Publishers, North Ryde, Australia. [A review of the ethnopharmacology of a central Australian Aboriginal community].

Gott B, (1992), SAUSE Database, South Australian Plants used by Aborigines. Department of Ecology and Evolutionary Biology, Monash University, Australia. [A summary of the ethnopharmacology of southern Australian Aborigines].

Grace MH, Jin YH, Wilson GR, Coates RM, (2006), Structures, biogenetic relationships, and cytotoxicity of pimarane-derived diterpenes from *Petalostigma pubescens*. *Phytochemistry*, 67,16, 1708-1715. [One of the few publications examining the phytochemistry of *Petalostigma pubescens*, a plant with varied ethnolpharmacological uses. Whilst most traditional medicinal uses use the fruit, this study examines the chemistry of the heartwood].

Gupta RK, Möller HJ, (2003), St. John's wort. An option for the primary care treatment of depressive patients?, European *Archives of Psychiatry and Clinical Neuroscience*, 253, 140-148. [An examination of the potential of St. John's wort in psychiatry patients suffering from depression].

Gundidza M, Deans SG, Kennedy A, Mavin S, Waten-nam PG, Gray A, (1993), The essential oil from *Hetropyxis natalensis* Harv: Its antimicrobial activities and phytoconstituents. *Journal of the Science of Food and Agriculture*, 63, 361-364. [This study reports on the chemical characterization and antimicrobial bioactivity of essential oil from *Hetropyxis natalensis*. The study emphasizes the value of the oil in relation to the retardation of the growth of bacteria involved in food spoilage/disease].

Hager's Handbuch der Pharmazeutischen Praxis. (1930), Springer Verlag, Berlin, Germany. [This report provides a historical context for medicinal plant usage internationally].

Hall WTK, (1956), *Xanthorrhoea hastile* poisoning of cattle. *Queensland Journal of Agricultural Science*, 13, 1–10. [This study reports on the poisoning of cattle by *Xanthorrhoea hastile*, a species closely related to *Xanthorrhoea johnsonnii* for which anesthetic bioactivity has been reported].

Harborne SB, Baxter H, (1995), *Phytochemical dictionary. A handbook of bioactive compounds from plants.* Taylor and Francis, London, UK. [A very useful publication for understanding the structure/bioactivities of a wide variety of phytochemicals].

Hegarty MP, Hegarty EE, (2001), Food safety of Australian bushfoods. Publication no. 01/28, Rural Industries Research and Development Corporation, Australia. [A seminal publication on the traditional and emerging usage of Australian plants as food sources. A wide variety of plants, their usage and safety are examined].

Hegnauer R, (1973), *Chemotaxonomie der Pflanzen.* 6, Birkhäuser Verlag, Basel and Stuttgart, Germany. [A discussion of the phytochemistry of medicinal plants related to their taxonomy].

Hegnauer R, (1969), *Chemotaxonomie der Pflanzen. 5*, Birkhäuser Verlag, Basel and Stuttgart, Germany. [A discussion of the phytochemistry of medicinal plants related to their taxonomy].

Hegnauer R, (1966), *Chemotaxonomie der Pflanzen.* 4, Birkhäuser Verlag, Basel and Stuttgart, Germany. [A discussion of the phytochemistry of medicinal plants related to their taxonomy].

Hegnauer R, (1962), *Chemotaxonomie der Pflanzen. 1*, Birkhäuser Verlag, Basel and Stuttgart, Germany. [A discussion of the phytochemistry of medicinal plants related to their taxonomy].

Hurst E, (1942), *The poison plants of N.S.W.* Snelling Printing Works Pty Ltd, Sydney, Australia. [An early review of toxic plants of New South Wales. This is particularly interesting in a historical context].

Hall DG, Manku S, Wang F, (2001), Solution- and solid-phase strategies for the design, synthesis, and screening of libraries based on natural product templates: a comprehensive survey. *Journal of* 

*Combinatorial Chemistry*, 3, 125-150. [This study reports on the screening of natural product libraries for lead products. The toxicity of high doses of alkaloids is a useful property for screening].

Harvey AL, (1993), An introduction to drugs from natural products. In *Drugs From Natural Products*, Harvey AL (ed), Ellis Horwood Limited, Chinchester, 1-6. [A comprehensive review of drug development from natural sources. This publication is useful for interested lay persons as well as researchers in the field of natural product discovery].

Harvey AL, (2000), Strategies for discovering drugs from previously unexplored natural products. *Drug Discovery Today*, 5, 7, 294-300. [A review of drug development from natural sources. This publication is useful for interested lay persons as well as researchers in the field of natural product discovery].

Hegarty MP, Hegarty EE, Wills RBH, (2001), *Food safety of Australian bush foods*. Rural Industries Research and Development Corp., Kingston, ACT, Australia. [A comprehensive examination of the toxicity and safety of plants traditionally used as foods by Australian Aborigines, as well as those whose usage in the food industry is increasing. This is a good starting point for readers interested in Australian bush foods].

Henderson L, Yue QY, Berquist C, Gerden B, Arlett P, (2002), St John's wort (Hypericum perforatum): drug interactions and clinical outcomes, *British Journal of Clinical Pharmacology*, 54, 4, 349-356. [An examination of the potential drug interactions when using St John's wort. The effect of St John's wort on warfarin treatment is examined].

Herna'ndez I, Alegre L, Van Breusegem F, Munne'-Bosch S, (2008), How relevant are flavonoids as antioxidants in plants? *Trends in Plant Science*, 14, 3. [An review of the antioxidant properties of flavonoids].

Hertog HGL, Bueno de Mesquita HB, Fehily AM, Sweetnam PM, Elwood PC, Kromhout D, (1996), Fruit and vegetable consumption and cancer mortality in the Caerphilly study. *Cancer Epidermiology, Biomarkers and Prevention*, 5, 673-677. [This study reports on the effects of food consumption on antioxidant activity, particularly relating to cancer prevention].

Hostettmann K, Marston A, Ndjoko K, Wolfender JL, (2000), The potential of African plants as a source of drugs. *Current Organic Chemistry*, 4, 973-1010. [A useful publication in understanding the traditional usage of African plants as medicines. This is a good starting point for anyone interested in African medicinal plants].

Hostettmann K, Hamburger M, (1993), Search for new lead compounds of natural origin. In *Perspectives in Medical Chemistry*, Testa B, Kyburz E, Fuhrer W, Giger R (eds), Verlag Helvitica Acta, Basel. [An interesting review of the steps, procedures and potential for the development of new drugs from plants. Whilst the emphasis is on African plants, the text provides a good basis for understanding the research and development of natural compounds].

Hotta Y, Ando H, Takeya K, Sakakibara J, (1994), Direct measurement of increased myocardial cellular <sup>23</sup>Na NMR signals in perfused guinea-pig heart induced by dihydroouabain and grayanotoxin-I. *Molecular and Cellular Biochemistry*, 139, 1, 59-70. [This study utilizes perfused guinea pig heart to examine the effects of the phytochemicals dihydroouabain and grayanotoxin-I].

Hu CQ, Chen K, Shi Q, Kilkuskie RE, Cheng YC, Lee KH, (1994), Anti- AIDS agents, 10. Acacetin-7-ob-D-galactopyranoside, an anti-HIV principle from *Chrysanthemum morifolium* and a structure-activity correlation with some related flavonoids. *Journal of Natural Products*, 57, 42-41. [This study reports on the structure/activity relationship of the flavonoid, acacetin-7-o-b-D-galactopyranoside from *Chrysanthemum morifolium* as anti AIDS agents].

Hu L, Chen Z, (1997), Sesquiterpenoid alcohols from *Chrysanthemum morifolium*. *Phytochemistry*, 44, 1287-1290. [A report into the sesquiterpenoid components of *Chrysanthemum morifolium*].

Hurst E, (1942), *The poison plants of NSW*, Snelling Printing Works Pty Ltd, Sydney, Australia. [An early examination of toxic Australian plants, particularly those of the NSW region. This is particularly interesting in a historical context].

Hussain HSN, Deeni YY, (1991), Plants in Kano ethnomedicine: screening for antimicrobial activity and alkaloids. *International Journal of Pharmacognosy*, 29, 51-56. [This study reports on the antimicrobial activity of plant species traditional used in Nigerian ethnomedicinal systems].

Hussein SMA, (1984), Field trials for the evaluation of the molluskicidal activity of *Acacia nilotica*. *Fitoterapia*, 55, 305–307. [This study reports on the antimolluskicidal activity of *Acacia nilotica*].

Hsu C, Yen G, (2008), Phenolic compounds: Evidence for inhibitory effects against obesity and their underlying molecular signaling mechanisms. *Journal of Molecular Nutrition and Food Research*, 52, 53-61. [This study reports on the relationship between cellular redox state homeostasis and the prevention of obesity].

Inouye S, Takizawa T, Yamaguchi H, (2001), Antimicrobial activity of essential oils and their major constituents against respiratory tract pathogens by gaseous contact, *Journal of Antimicrobial Chemotherapy*, 47, 565-573. [This study reports on the antimicrobial activity of essential oils and isolated phytochemical components against bacteria associated with respiratory infections].

Iwu MM, (1993), *Handbook of African medicinal plants*. CRC Press, Boca Raton, Florida, USA. [A comprehensive examination of the traditional usage of African plants in medicine. This is a good starting point in understanding African medicinal plants and ethno-phytopharmacologies].

Jansen O, Akhmedjanova V, Angenot L, Balansard G, Chariot A, Ollivier E, Tits M, Frédérich M, (2006), Screening of 14 alkaloids isolated from *Haplophyllum* A. Juss. for their cytotoxic properties. *Journal of Ethnopharpacology*, 105, 241-245. [A screening of the cytotoxicity of the alkaloid components isolated from *Haplophyllum*].

Jirovetz L, Fleischacker W, Buchbauer G, Ngassoum MB, (1997), Analysis of the essential oils of *Callistemon rigidus* (Myrtaceae) from Cameroun by GC/FID and GC/MS. Scientia Pharmaceutica, 65, 315-319. [This study reports on the phytochemical analysis and structural identification of essential oil components from *Callistemon rigidus*].

Johnston TH, Cleland JB, (1943), Native names and uses of plants in the north-eastern corner of South Australia. *Transactions of the Royal Society of South Australia*, 67, 149-173. [An early review of plants of South Australia, particularly those used by either Aborigines or by early European settlers as medicines. This is particularly interesting in a historical context].

Kalt FR, Cock, IE, (2011), The Medicinal Potential of Australian Native Plants from Toohey Forest, Australia, *The South Pacific Journal of Natural and Applied Sciences*, 28, 41-47. [This study reports on the antibacterial activity and toxicity of a variety of Australian native plants against a panel of microbial agents].

Kalotas A, Goddard C, (1985), *Punu, Yankunytjatjara plant use*. Institute for Aboriginal Development, Alice Springs, NT, Australia. [An examination of the ethnopharmacology of a central Australian Aboriginal community].

Kamboj VP, (2000), Herbal medicine. *Current Science*, 78, 35-39. [An examination of the importance of plants in traditional Ayurvedic medicinal systems].

Kerr PG, Longmore RB, Betts TJ, (1996), Myricadiol and other taraxerenes from *Scaevola spinescens*. *Planta Medica*, 62, 6, 519-22. [This study reports on the isolation and structural identification of terpenes from the medicinal Australian plant *Scaevola spinescens*].

Khan S, Balick MJ, (2001), Therapeutic Plants of Ayurveda: A Review of Selected Clinical and Other Studies for 166 Species. *The Journal of Alternative and Complementary Medicine*, 27, 5, 405-515. [A comprehensive review of Ayurvedic medicinal plants. Due to the vast number of plants used in Ayurveda, this study focuses on specific commonly used species. However, its scope is still broad].

Kim JM, Marshall MR, Cornell JA, Preston III JF, Wei CI, (1995), Antibacterial activity of carvacrol, citral and geraniol against *Salmonella typhimurium* in culture media and in fish cubes. *Journal of Food Science*, 60, 1364-1368. [This study reports on the potent antibacterial activity of *Backhousia citriodora* phytochemical components against *Salmonella typhimurium*].

Kinghorn A, (2001), Pharmacognosy in the 21st century. *Journal of Pharmacy and Pharmacology*, 53, 135–148. [A review of the importance of plant based medicines, from very early studies in the early 1800's through to current investigations. This is a valuable report for understanding the history of pharmacognosy studies].

Knight JO, White DE, (1961), Terpenoid compounds:  $7\beta$ -hydroxy-A<sub>1</sub>-barrigenol. *Tetrahedron Letters*, 3, 100-104. [An early phytochemical study of the terpenoid components of *Pittosporum phyllorides*].

Koch M, (1898), A list of plants collected on Mt. Lyndhurst Run, S. Australia. *Transactions of the Royal Society of South Australia*, 22, 101-118. [A listing of plants of the Mt Lyndhurst region of South Australia. This publication is interesting in a historical context].

Kuljanabhagavad T, Suttisri R, Pengsuparp T, Ruangrungsi N, (2009), Chemical structure and antiviral activity of aerial part from *Laggera pterodonta*. *Journal of Health Research*, 23, 4, 175-177. [This study reports on the antiviral activity of taraxerene triterpenoids against herpes virus].

Lambert JD, Hong J, Yang G, Liao J, Yang CS, (2005), Inhibition of carcinogenesis by polyphenols: evidence from laboratory investigations. *American Journal of Clinical Nutrition*, 81, 284-291. [This study reports on the antioxidant activity of polyphenols and their ability to inhibit carcinogenesis. Redox homeostasis and its role in carcinogenesis is examined].

Lamont BB, Downes S, (1979), The longevity, flowering and fire history of the grasstrees *Xanthorrhoea preissii* and *Kingia australis*. *Journal of Applied Ecology*, 1979, 16, 893–899. [This study reports on the lifecycle and biology of 2 species of grass trees. This report is useful for understanding the longevity and slow growth rate of this genus as well as the environmental hardships and limitations faced].

Lassak EV, McCarthy T, (2006), *Australian medicinal plants*. New Holland Publishers, Australia. [This is a particularly useful publication as a starting point in understanding the traditional usage of Australian plants as medicines. Not only is the specific medicinal usage of each plant explained, but the part used and often the medicinal preparation are reported. Whilst much of the discussion of medicinal plant usage is anecdotal and in some cases the taxonomic classifications have changed, this is a good starting point for anyone interested in Aboriginal ethnopharmacology].

Latz PK, (1995), *Bushfires and bushtucker*. *Aboriginal plant use in central Australia*. IAD Press, Alice Springs, Australia. [A general report on the traditional usage of Australian plants by central Australian Aborigines. Uses for foods, medicines, tools etc are reported].

Lauterer J, (1895), Chemical and physiological notes on native and acclimatised mydriatic plants of Queensland. *Australasian Medical Gazette*, 14, 457-460. [An examination of native and introduced plant species of Queensland. This publication is interesting in a historical context].

Lee TH, Juang SH, Hsu FL, Wu CY, (2005), Triterpene acids from the leaves of *Planchonella duclitan* (Blanco) Bakhuizan. *Journal of the Chinese Chemical Society*, 52, 6, 1275-1280. [This study reports on the isolation and structural identification of triterpenes with anticancer bioactivities from *Planchonella duclitan*].

Leslie EM, Deeley RG, Cole SPC, (2001), Toxicological relevance of the multidrug resistance protein 1, MRP1 (ABCC1) and related transporters. *Toxicology*, 167, 1, 3-23. [This study reports on the interaction between flavonoids and the multidrug resistance protein 1 and similar transport proteins in cancer cells].

Levetin E, McMahon K, (2003), *Plants and Society*. 3rd ed. McGraw-Hill, Dubuque, Iowa. USA. [A review of the history and importance of plant usage, including the usage of plants as medicines. This report is useful in understanding the historical development of plant based medicinal systems].

Levitt D, (1979), *Unwritten pharmacopoeia*. Hemisphere, 23, 244-249. [A review of Australian plants, particularly those used by either Aborigines as medicines].

Leyland E, (2002), *Wajarri wisdom : food and medicinal plants of the Mullewa/Murchison district of Western Australia as used by the Wajarri people* Yamaji Language Centre, Geraldton, W.A. [A comprehensive review of the traditional usage of Australian plants by the Wajarri people of West Australian. Uses for foods and medicines are examined].

Li RW, Myers SP, Leach DN, Lin GD, Leach G, (2003), A cross-cultural study- anti-inflammatory activity of Australian and Chinese plant. *Journal of Ethnopharmacology*, 85, 25–32. [An interesting cross-cultural study of the anti-inflammatory activity of both Australia and Chinese plants. The effect of *Acacia ancistrocarpa* extracts on the inflammatory enzyme cyclooxygenase is reported].

Lis-Balchin M, Deans S, Hart S, (1996), Bioactivity of New Zealand medicinal plant oils. International Symposium on Medicinal and Aromatic Plants. Crackier, LE, Nolan, L and Shetty, K (eds). *Acta Horticulcurae* 426, 13-30. [An examination of the antimicrobial activity of essential oils of New Zealand plants. Of particular interest is the antimicrobial activity of Leptospermum species].

Low T, (1990), Bush medicine. *A pharmacopoeia of natural remedies*. Angus and Robertson, Australia. [This is an interesting examination of natural remedies. This publication is aimed more at the interested lay person than at researchers in the field although it is also of value to readers with a deeper scientific background].

Low D, Rawal BD, Griffin WJ, (1974), Antibacterial action of the essential oils of some Australian Myrtaceae with special reference to the activity of chromatographic fractions of the oil *Eucalyptus citriodora*. *Planta Medica*, 26, 184-189. [This study reports on the antibacterial activity of *Eucalyptus citriodora* essential oil against a range of bacterial species].

MacDonald IAW, Reaser JK, Bright C, Neville LE, Howard GW, Murphy SJ, Preston G, (2003), Invasive alien species in Southern Africa. National Reports and Directory of Resources, Lusaka, Zambia. [A report of alien plant species in southern Africa. Several Australian species are recorded and listed as invasive].

Mahato SB, Pal BC, Price KR, (1989), Structure of acaciaside, a triterpenoid trisaccharide from *Acacia auriculiformis*. *Phytochemistry*, 28, 207–210. [Isolation and structural characterization studies of a triterpenoid trisaccharide isolated from *Acacia auriculiformis*].

Maiden JH, (1925), *The forest flora of New South Wales. Volume 8*, Government Printer, Sydney, Australia. [An early review of plants of New South Wales, particularly those used by either Aborigines or by early European settlers as medicines. This is particularly interesting in a historical context].

Maiden JH, (1922), *The forest flora of New South Wales, Volume 7*, Government Printer, Sydney, Australia. [An early review of plants of New South Wales, particularly those used by either Aborigines or by early European settlers as medicines. This is particularly interesting in a historical context].

Maiden JH, (1913), *The forest flora of New South Wales. Volume 5*, Government Printer, Sydney, Australia. [An early review of plants of New South Wales, particularly those used by either Aborigines or by early European settlers as medicines. This is particularly interesting in a historical context].

Maiden JH, (1911), *The forest flora of New South Wales. Volume 4*, Government Printer, Sydney, Australia. [An early review of plants of New South Wales, particularly those used by either Aborigines or by early European settlers as medicines. This is particularly interesting in a historical context].

Maiden JH, (1908), *The forest flora of New South Wales. Volume 3*, Government Printer, Sydney, Australia. [An early review of plants of New South Wales, particularly those used by either Aborigines or by early European settlers as medicines. This is particularly interesting in a historical context].

Maiden JH, (1907), *The forest flora of New South Wales. Volume 2*, Government Printer, Sydney, Australia. [An early review of plants of New South Wales, particularly those used by either Aborigines or by early European settlers as medicines. This is particularly interesting in a historical context].

Maiden JH, (1904), *The forest flora of New South Wales. Volume 1*, Government Printer, Sydney, Australia. [An early review of plants of New South Wales, particularly those used by either Aborigines or by early European settlers as medicines. This is particularly interesting in a historical context].

Maiden JH, (1898), Indigenous vegetable drugs. *Agricultural Gazette of New South Wales*, 9, 1106-1127. [An early review of plants of New South Wales, particularly those used by either Aborigines or by early European settlers as medicines. This is particularly interesting in a historical context].

Maiden JH, (1889), *The useful native plants of Australia*. Turner and Henderson, Sydney, Australia. [An early review of plants of New South Wales, particularly those used by either Aborigines or by early European settlers as medicines. This is particularly interesting in a historical context].

Mandal R, Dhaliwal PK, (2007), Antifertility effect of *Melia azedarach* Linn. (dharek) seed extract in female albino rats. *Indian Journal of Experimental Biology*, 45, 10, 853-860. [This study reports on the contraceptive activity of *Melia azedarach* seed extract].

Manohar V, Ingram C, Gray J, (2000), Antifungal activities of origanum oil against *Candida albicans*. *Journal of Molecular Cell Biochemistry*, 228, 111-117. [This study reports on the antifungal activity of origanum essential oil against *Candida albicans*].

Marini-Bettolo GB, Patamia M, Nicoletti M, Galeffi C, Messana I, (1985), Research in African medicinal plants. II. Hypoxoside, a new glycoside of uncommon structure from *Hypoxis obtusa* Bush, *Tetrahedron*,

38, 1683–1687. [This study reports on the isolation and identification of a novel glycoside from the African medicinal plant *Hypoxis obtusa*].

Maslin BR, Conn EE, Dunn JE, (1987), Cyanogenic Australian species of Acacia: a preliminary account of their toxic potential. In: Turnbull, J.W. (Ed.), Australian Acacias in Developing Countries, Australian Centre for International *Agricultural Research Proceedings*, 16, 107–111. [This study reports on the toxicity of Australian Acacia species and their phytochemistry].

Matsui T, Ebuchi S, Kobayashi M, Fukui K, Sugita K, Terahara N, Matsumoto K, (2002), Antihyperglycemic effect of diacylated anthocyanin derived from *Ipomea batatas* cultivar Ayamurasaki can be achieved through the alpha-glucosidase inhibitory action. *Journal of Agricultural and Food Chemistry*, 50, 7244-7248. [This study explores the linkage between redox homeostasis and diabetes].

McChesney JD, (1993), Biological and chemical diversity and the search for new pharmaceuticals and other bioactive natural products. In *Human Medicinal Agents From Plants*, Balandrin MF, Kinghorn AD (Eds), American Chemical Society, Washington DC, USA, 38-47. [A review of the the phytochemical diversity across plant species and the importance of plants in the development of new drugs].

McKenzie R, (1997), Australian native poisonous plants, Australian Society for Growing Australian Plants (Australia) web site, http://farrer.csu.edu.au/ASGAP?Apol7/sep97–4.html; Accessed 12 January 2010. [A review of the toxic plants of Australia. This report is interesting for its report of toxicity associated with *Xanthorrhoea johnsonii*].

McLaughlin JL, Rogers LL, Anderson JE, (1998), The use of biological assays to evaluate botanicals. *Drug Information Journal*, 32, 513-524. [This report describes the development and usage of a useful invertebrate bioassay for the examination of toxicity in plant extracts].

Meert JG, (2003), A synopsis of events related to the assembly of eastern Gondwana. *Tectonphysics*, 362, 1-40. [This is a comprehensive examination of the geological events which shaped the world, resulting in the differing environmental conditions and biodiversity in different regions of the world. The emphasis is on the land mass known as Eastern Gondwana, which contained the region that later became Australia].

Meyer BN, Ferrigni NR, Putnam JE, Jacobsen LB, Nichols DE, McLaughlin JL, (1982), Brine shrimp: a convenient general bioassay for active plant constituents. *Planta Medica*, 45, 31-34. [This report describes the development and usage of a useful invertebrate bioassay for the examination of toxicity in plant extracts].

Mills S, Bone K, (2000), *Principles and practice of phytotherapy – modern herbal medicine*. Churchill Livingstone, New York, 31-34. [This study reports on the effect of flavonoids on peripheral circulation disorders].

Ming JC, Verra RR, Fraisso DJ, (1998), Chemical composition of essential oil of *Callistemon citrinus* (curtis) Skeel from Reunion. *Journal of Essential Oil Research*, 10, 4, 429- 431. [This study reports on the phytochemical composition of *Callistemon citrinus* essential oil].

Miniati E, (2007), Assessment of phenolic compounds in biological samples. *Ann Ist Super Sanità*, 43, 4, 362-368. [This study reports on the antioxidant activity of phenolics compounds and their ability to maintain redox homeostasis and prevent various diseases].

Misra LN, Huq F, Ahmed A, Dixit AK, (1997), Chemical composition of the essential oils of *Callistemon lanceolatus* DC, and *Callistemon polandi* F.M. Bailey. *Journal of Essential Oil Research*, 9, 6, 625- 628. [This study reports on the phytochemical composition of the essential oils of 2 species of Callistemons].

Moerman DE, (1998), *Native American Ethnobotany*. Timber Press, Portland Oregon, USA. [A review of the ethnobotany north American plants. This is a good starting point for anyone interested in native American medicinal plants].

Mondello F, De Bernardis F, Girolamo A, Cassone A, Salvatore G, (2006), In vivo activity of terpinen-4ol, the main bioactive component of *Melaleuca alternifolia* Cheel (tea tree) oil against azole-susceptible and -resistant human pathogenic *Candida* species. *BMC Infectious Diseases*, 6, 158. [This study reports on the antifungal activity of *Melaleuca alternifolia* terpenes against medicinally important Candida species].

Nahak G, Sahu RK, (2010), In vitro antioxidative activity of *Azadirachta indica* and *Melia azedarach* leaves by DPPH scavenging assay. *Journal of American Science*, 6, 6, 123-128. [This study reports and

compares the antioxidant activities of the leaves 2 related plant species, Azadirachta indica and Melia azedarach].

Nanayakkara NPD, Hussain RA, Pezzuto JM, Soejarto DD, Kinghorn AD, (1988), An intensely sweet dihydroflavonol derivative based on a natural product lead compound. *Journal of Medical Chemistry*, 31, 1250-1253. [This study reports on cytotoxicity of flavanol structural derivatives towards cancer cells].

Nash D, (2000), Aboriginal plant use and technology. Australian National Botanic Gardens, ACT, Australia. [A general review of Australian plant usage, easily comprehensible without a scientific background].

Nel JL, Richardson DM, Rouget M, Mgidi TN, Mdzeke N, Le Maitre DC, van Wilgen BW, Schonegevel L, Henderson L, Neser S, (2004), A proposed classification of invasive alien plant species in South Africa: towards prioritising species and areas for management action. *South African Journal of Science*, 100, 53-64. [A listing of invasive alien plant species (including Australian Callistemons) in South Africa].

Netzel M, Netzel G, Tian Q, Schwartz S, Konczak I, (2006), Sources of antioxidant activity in Australian native fruits. Identification and quantification of anthocyanins. *Journal of Agricultural and Food Chemistry*, 54, 9820-9826. [This study reports on the ascorbic acid levels and antioxidant activities of the fruit of several endemic Australian plants. Of particular importance for this volume is the discussion of *Terminalia ferdinandiana* antioxidants].

Netzel M, Netzel G, Tian Q, Schwartz S, Konczak I, (2007), Native Australian fruits – a novel source of antioxidants for food. *Innovative Food Science and Emerging Technologies*, 8, 339-346. [This study reports on the ascorbic acid levels and antioxidant activities of the fruit of several endemic Australian plants. Of particular importance for this volume is the discussion of *Terminalia ferdinandiana* antioxidants].

Newman DJ, Cragg GM, (2007), Natural products as sources of new drugs over the last 25 years. *Journal of Natural Products*, 70, 3, 461–477. [This publication explains the importance of natural remedies in the development of new pharmaceutical agents in recent years].

Newman DJ, Cragg GM, Snader KM, (2000), The influence of natural products on drug discovery. *Natural Product Reports*, 17, 215-234. [This publication explains the importance of natural remedies in the development of new pharmaceutical agents in recent years].

O'Connell JF, Latz PK, Barnett P, (1983), Traditional and modern plant use among the Alyawara of central Australia. *Economic Botany*, 37, 80-109. [A review of the uses of plants, particularly as medicines by the Alyawara people of central Australia. This is particularly interesting in a historical context].

Opdyke DLJ, (1976), Citral. Monographs on fragrance raw materials. *Food and Cosmetics Toxicology*, 14, 615. [An examination of the chemistry of citral from *Backhousia citriodora*].

Oyedeji AO, Ekundayo O, Olawore ON, Adeniyi BA, Koenig WA, (1999), Antimicrobial activity of the essential oils of five *Eucalyptus* species growing in Nigeria. *Fitoterapia* 70, 526-528. [This study reports on the antimicrobial activities of 5 species of Eucalypts in Nigeria against a panel of microbial agents].

Page S, Olds M (Eds), (2004), *Botanica : The Illustrated A - Z of Over 10,000 Garden Plants for Australian Gardens and How to Cultivate Them.* Random House, Australia. [A generalized listing of Australian plants together with their characteristics and growth requirements. This volume has particularly good photographs assisting in plant identification].

Pajimans K, (1976), *New Guinea vegetation*. Elsevier Scientific Publishing Company, Amsterdam. [A general examination of the known plants of the New Guinea region].

Palmer E, (1883), On plants used by the natives of North Queensland, Flinders and Mitchell Rivers for food, medicine and clothing. *Journal and Proceedings of the Royal Society of New South Wales*, 17, 93-113. [An early examination of ethnobotanical use of plants by northern Queensland Aborigines as medicines. The review examines the use of plants as both foods and medicines. This is particularly interesting in a historical context].

Patwardhan B, Warude D, Pushpangadan P, Bhatt N, (2005), Ayurveda and traditional Chinese medicine: a comparative overview. *Evidence Based Complimentary and Alternative Medicine*, 4, 465-473. [This article reviews Indian Ayurvedic and traditional Chinese medicine systems and compares them. This

review is a good starting point for readers with limited background in these traditional medicinal systems].

Penfold AR, Grant R, (1925), The germicidal values of some Australian essential oils and their pure constituents. *Journal of the Royal Society of New South Wales*, 60, 167-70. [An early study reporting on the antimicrobial activity of the essential oils of some Australian plants including Melaleuca species].

Penfold AR, Grant R, (1925), The germicidal values of some Australian essential oils and their pure constituents, together with those for some essential oil isolates, and synthetics. Part III. *Journal of the Royal Society of New South Wales*, 59, 346-349. [An early study reporting on the antimicrobial activity of the essential oils of some Australian plants including Melaleuca species].

Pennacchio M, Kemp AS, Taylor RP, Wickens KM, Kienow L, (2005), Interesting biological activities from plants traditionally used by native Australians. *Journal of Ethnopharmacology*, 96, 597-601. [This study reports on various bioactivities of multiple Australian plants used in Aboriginal ethnopharmacology].

Pennacchio M, Syah YM, Ghisalberti EL, Alexander E, (1996), Cardioactive compounds from Eremophila species. *Journal of Ethnopharmacology*, 53, 2-27. [An examination of the cardio-protective potential of Eremophila species, including bioactivity and phytochemistry studies].

Pennacchio M, Alexander E, Ghisalberti EL, Richmond GS, (1995), Cardioactive Effects of *Eremophila alternifolia* extracts. *Journal of Ethnopharmacology*, 47, 91-95. [An examination of the cardio-protective potential of *Eremophila alternifolia* extracts, including bioactivity and phytochemistry studies].

Polombo EA, Semple SJ, (2001), Antibacterial activity of Australian medicinal plants. *Journal of Ethnopharmacology*, 77, 151-157. [This study reports on the antimicrobial activity of several Australian Aboriginal medicinal plants against a panel of bacteria].

Porter NG, Wilkins A, (1999), Chemical, physical and antimicrobial properties of essential oils of *Leptospermum scoparium* and *Kunzea ericoides*. *Phytochemistry*, 50, 3, 407-415. [This study reports on the antimicrobial activity of *Leptospermum scoparium* and *Kunzea ericoides* against a panel of microbes].

Poupat C, Ahond A, Se´venet T, (1976), Alcaloides de *Acacia simplicifolia*. *Phytochemistry*, 15, 2019–2020. [This study reports on the isolation and structural identification of 2-methyl-1, 2, 3, 4-tetrahydro- $\beta$ -carboline from *Acacia simplicifolia*].

Ramsewak RS, Nair MG, Strasburg GM, DeWitt DL, Nitiss JL, (1999), Biologically active carbazole alkaloids from *Murraya koenigii*. *Journal of Agricultural Food Chemistry*, 47, 444-447. [This study reports on the mosquitocidal and antimicrobial bioactivities, as well as the topoisomerase I and II inhibition activities of carbazole alkaloids from *Murraya koenigii*].

Rang HP, Dale MM, Ritter JM, Moore PK, (2003), *Pharmacology* (5th ed). Churchill Livingstone, Edinburgh, UK. [This is a general pharmacology text, useful for explaining pharmacological effects].

Reid E, Betts TJ, (1979), The records of Western Australian plants used by Aboriginals as medicinal agents. *Planta Medica*, 36, 164-173. [A study of plants of the north Queensland region of Australia traditionally used as medicines by Aborigines].

Renner UD, Oertel R, Kirch W, (2005), Pharmacokinetics and Pharmacodynamics in Clinical Use of Scopolamine. *Therapeutic Drug Monitoring*, 27, 5, 655-665. [This study reports on the pharmacokinetics and pharmacodynamics of the anticholinergic/ anesthetic activity of the alkaloid scopolamine].

Rice-Evans CA, (2001), Flavonoid antioxidants. *Current Medicinal Chemistry*, 8, 797-807. [This study reports on the antioxidant activity of phenolics compounds and their ability to maintain redox homeostasis and prevent various diseases].

Rice-Evans C, Miller NJ, Papanga G, (1996), Structure-antioxidant activity relationship of flavonoids and phenolic acid. *Free Radical Biology and Medicine*, 20, 933-956. [This study reports on the antioxidant activity of phenolics compounds and their ability to maintain redox homeostasis and prevent various diseases].

Richmond GS, Ghisalberti EL, (1994), The Australian Desert Shrub Eremophila. *Economic Botany*, 481, 35-59. [A review of the botany and enthnopharmacological usage of plants of the genus Eremophila].

Richmond GS, (1993), A Review of the use of Eremophila (Myoporaceae) by Australian Aborigines. *Journal of the Adelaide Botanic Gardens*, 15, 2, 101-106. [A review of the ethnopharmacological usage of Eremophila species by Australian Aborigines].

Robbers JE, Tyler VE, (2000), *Herbs of Choice – the therapeutic use of phytomedicinals*. Haworth Herbal Press, Binghampton, New York, 69-89. [This study reports on the antispasmodic effect of flavonoids].

Roth I, Lindorf H, (2002), *South American medicinal plants. Botany, remedial properties and general use*. Springer, Berlin, Germany. [A review of the plants of South America that have traditionally been used as medicines. Ethnopharmacology, botany and biology are examined].

Roth WE, (1903), *Superstition, magic and medicine*. North Queensland Ethnography Bulletin Number 5, Government Printer, Brisbane, Australia. [A study of plants of the north Queensland region of Australia traditionally used as medicines. This is particularly interesting in a historical context].

Ryan T, Cavanagh HMA, Wilkinson JM, (2000), Antimicrobial activity of *Backhousia citriodora* oil. *Simply Essential*, 38, 6-8. [This study reports on the antimicrobial activity of *Backhousia citriodora* oil against a panel of bacteria and fungi].

Sanjai S, Charu G, (2006), Antimicrobial potential of *Callestemon rigidus*. *Pharmaceutical Biology*, 44, 3, 194-201. [This study reports on the antimicrobial activity of *Callestemon rigidus* against a panel of microbial agents].

Santos RL, (1997), *The Eucalyptus of California. Seeds of good or seeds of evil.* Ally-Cass Publications, Denair, California. [A report of the invasive nature of Eucalypts in California USA].

Sartorelli P, Marquioreto AD, Amaral-Baroli A, Lima MEL, Moreno PRH, (2007), Chemical composition and antimicrobial activity of the essential oils from two species of Eucalyptus. *Phytotherapy Research*, 21, 231-233. [This study reports of the phytochemistry and antimicrobial activity of Eucalyptus essential oils. Identification of essential oil components is described].

Saxena S, Gomber C, (2006), Antimicrobial potential of *Callistemon rigidus*. *Pharmaceutical Biology*, 44, 3, 194-201. [This study reports on the antimicrobial activity of *Callistemon rigidus* against a panel of microbial agents].

Scalbert A, (1991), Antimicrobial properties of tannins. Phytochemistry, 30, 3875–3883. [A comprehensive review of the phytochemistry and antimicrobial bioactivity of tannins].

Seigler DS, (2003), Phytochemistry of *Acacia sensu-lato*. *Biochemical Systematics and Ecology*, 845-873. [This study reports on the phytochemistry and antibacterial activity of *Acacia sensu-lato* extracts against a panel of bacterial species].

Semple SJ, Reynolds GD, O'Leary MC, Flower RLP, (1998), Screening of Australian medicinal plants for antiviral activity. *Journal of Ethnopharmacology*, 60, 163-172. [This study reports on the antiviral activity of several Australian Aboriginal medicinal plants against a panel of viruses in cell culture assays].

Sener B, Orhan I, Satayavivad J, (2003), Antimalarial activity screening of some alkaloids and the plant extracts from Amaryllidaceae. *Phytotherapy Research*, 17, 10, 1220-1223. [This study reports on the antimalarial activity of extracts of plants of the family Amaryllidaceae as well as of purified alkaloids].

Setzer MC, Setzer WN, Jackes BR, Gentry GA, Moriarity DM, (2001), The medicinal value of tropical rainforest plants from Paluma, North Queensland, Australia. *Pharmaceutical Biology*, 39, 1, 67-78. [A comprehensive study examining multiple bioactivities of various tropical rainforest plants from the Palumaregion of Australia].

Shah B, Safdar B, Virani S, Nawaz Z, Saeed A, Gilani A, (1997), The antiplatelet aggregatory activity of *Acacia nilotica* is due to blockade of calcium influx through membrane calcium channels. *General Pharmacology*, 29, 2, 251–255. [This study reports on the mechanism of action of the antiplatelet aggregatory activity of *Acacia nilotica*].

Shai LJ, McGaw LJ, Aderogba MA, Mdee LK, Eloff JN, (2008), Four pentacyclic triterpenoids with antifungal and antibacterial activity from *Curtisia dentata* (Burm. F) C.A. Sm. leaves. *Journal of Ethnopharmacology*, 119, 2, 238-244. [This study reports on the antibacterial and antifungal bioactivity of pentacyclic triterpenoids from *Curtisia dentata* leaves].

Signorelli P, Ghidoni R, (2005), Resveratrol as an anticancer nutrient: Molecular basis, open questions and promises. *Journal of Nutritional Biochemistry*, 16, 449 - 466. [This study reports on the potential and mechanism of resveratrol in the inhibition of cancer cell growth].

Silberbauer G, (1971), Ecology of the Ernabella Aboriginal community. *Anthropological Forum*, 3, 21-36. [A review of the plant usage of the Pukatja (formerly Ernabella) Aboriginal community of central Australia].

Simić N, Palić R, Randjelović V, (2005), Composition and antibacterial activity of *Achillea clypeolata* essential oil. *Flavor and Fragrance*, 20, 127-130. [This study reports on the antmicrobial activity of *Achillea clypeolata* essential oil against a range of bacterial species. The phytochemistry is also described].

Smith NM, (1991), Ethnobotanical field notes from the Northern Territory, *Australia. Journal of the Adelaide Botanic Gardens*, 14, 1-65. [A comprehensive review of the ethnobotany of the Northern Territory, Australia. The discussion of medicinal plant usage is of particular interest].

Stanley TD, Ross EM, (1989), *Flora of South-eastern Queensland, Volume 3*, Miscellaneous Publication QM88001, Queensland Department of Primary Industries, 45. [This report examines the biology of flora from south eastern Queensland Australia. Of particular interest is the examination of the biology of *Xanthorrhoea johnsonii*].

Thompson J, (1983), Redifinitions and nomenclatural changes within the *Leptospermum* suballiance of Myrtaceae. *Telopea* 2, 379-383. [A listing of the taxonomic changes within the genus Leptospermum].

Taiz L, Zeiger E, (2006), *Plant Physiology*, Sinauer Associates Inc., Sunderland, Massachusetts, USA. [A general text of plant physiology].

The Digitalis Investigation Group, (1997), The effect of digoxin on mortality and morbidity in patients with heart failure, *New England Journal of Medicine*, 336, 525-533. [This study reports on the medicinal potential of the cardiac glycoside digoxin in patients with heart failure].

Tindale MD, Roux DG, (1969), A phytochemical survey of the Australian species of Acacia. *Phytochemistry*, 8, 1713–1727. [A comprehensive review of the phytochemistry of Australian Acacias].

Trivedi NA, Hotchandani SC, (2004), A study of the antimicrobial activity of oil of Eucalyptus. *Indian Journal of Pharmacology*, 36, 2, 93-95. [This study reports on the antimicrobial activity of Eucalyptus oils against a range of bacterial species].

Tsuda T, Horio F, Uchida K, Aoki H, Osawa T, (2003), Dietary cyaniding 3-O- $\beta$ -D-glucoside-rich purple corn color prevents obesity and ameliorates hyperglycemia in mice. *Journal of Nutrition*, 133, 2125-2130. [This study explores the linkage between redox homeostasis and obesity/diabetes].

van Veldhuisen DJ, de Boer RA, (2009), Low-dose digoxin in heart failure. *International Journal of Cardiology*, 136, 1, 90-91. [This study illustrates the importance of phytochemicals in drug development by studying the effect of digoxin at sub-toxic doses on blocking heart failure].

Verpoorte R, (1998), Exploration of nature's chemodiversity: the role of secondary metabolites as leads in drug development. *Drug Discovery Today*, 3, 5, 232-238. [A review of the importance of phytochemicals in the development of new drugs].

Vishnukanta AC, (2008), *Melia azedarach*: A phytopharmacological review. *Journal of pharmacogenosy reviews*, 2, 173-179. [A review of the phytochemistry and pharmacology of *Melia azedarach*].

Walsh G, (2003), *Biopharmaceuticals: Biochemistry and Biotechnology*, 3<sup>rd</sup> ed. Wiley, Chinchester. [A comprehensive discussion of the importance of phytochemicals in the development of new drugs].

Wang Y, Lee K, Chan F, Chen S, Leung L, (2006), The red wine polyphenol resveratrol displays bilevel inhibition on aromatase in breast cancer cells. *Journal of Toxicological Sciences*, 92, 1, 71 - 77. [This study reports on the potential of resveratrol to inhibit estrogen production in breast cancer cells].

Wardle P, (1991), *The vegetation of New Zealand*. Cambridge University Press, Cambridge, UK. [A generalised explanation of the plants of New Zealand. This is suitable for interested lay persons].

Watt JM, Breyer-Brandwijk MG, (1962), *Medicinal and poisonous plants of southern and eastern Africa*. E. and S. Livingstone, Edinburugh, UK. [A review of the medicinal and toxic plants of southern and eastern Africa, including *Adansonia digitata*].

Webb LJ, (1969), The use of plant medicines and poisons by Australian Aborigines. *Mankind*, 7, 137-146. [An early review of Aboriginal plant use. This is particularly interesting in a historical context].

Webb LJ, (1959), Some records of medicinal plants used by the aborigines of tropical Queensland and New Guinea. *Proceedings of the Royal Society of Queensland*, 71, 103. [An early review of Aboriginal plant use in Queensland and New Guinea. This is particularly interesting in a historical context].

Webb LJ, (1949), Australian Phytochemical Survey, Part 1. CSIRO Bulletin, number 241, Government Printer, Melbourne Australia. [An early review of Australian plant phytochemistry. This is particularly interesting in a historical context].

Webb LJ, (1948), Guide to the medicinal and poisonous plants of Queensland. CSIRO bulletin number 232, Government Printer, Melbourne, Australia. [An early review of Australian toxic and medicinal plants. This is particularly interesting in a historical context].

Weniger B, Italiano L, Beck JP, Bastida J, Bergonon S, Codina C, Lobstein A, Anton R, (1995), Cytotoxic activity of Amaryllidaceae alkaloids. *Planta Medica*, 61, 77-79. [This study reports on cytotoxicity of alkaloids from plants of the family Amaryllidaceae].

Weston RJ, Brocklebank LK, Lu Y, (2000), Identification of quantitative levels of antibacterial components of some New Zealand honeys. *Food Chemistry*, 70, 427-435. [This study examines the antibacterial chemical components of New Zealand honeys, especially by bees using *L. scoparium*].

White ME, (1998), *The Greening of Gondwana*, 3rd Edition. Kangaroo Press, Australia. [This is a comprehensive examination of the evolutionary events and changes that have resulted in the unique biodiversity of Australia].

White EP, (1944a), Part IX. Isolation of  $\beta$ -phenylethylamine from Acacia species, New Zealand. *Journal of Science and Technology*, 25 (Sec. B), 139–142. [This is an early phytochemical examination of New Zealand Acacias].

White EP, (1944b), Part XIII. Isolation of tryptamine from some Acacia species, New Zealand. *Journal of Science and Technology*, 25 (Sec. B),157–162. [This is an early phytochemical examination of New Zealand Acacias].

Wilkinson JM, Hipwell M, Ryan T, Cavanagh HMA, (2003), Bioactivity of *Backhousia citriodora*: antibacterial and antifungal activity. *Journal of Agricultural and Food Chemistry*, 51, 76-81. [This study reports on the antibacterial and antifungal activities of *Backhousia citriodora* essential oils against a range of bacterial species].

Woolls W, (1867), A contribution to the flora of Australia. F. White, Sydney, Australia. [An early review of Australian plants. This is particularly interesting in a historical context].

Wrigley J, Fagg M, (1993), *Bottlebrushes, paperbark and teatrees*. Angus and Robertson, Australia. [This is a general examination of Callistemons, Melaleucas and Letpospermums, being of more interest to interested lay persons than scientists].

Wu JH, Huang CY, Tung YT, Chang ST, (2008), Online RP-HPLC-DPPH Screening Method for Detection of Radical-Scavenging Phytochemicals from Flowers of *Acacia confusa*. *Journal of Agricultural and Food Chemistry*, 56, 328-332. [This report describes the development and usage of a method for the quantification of free radical scavenging activity in plant extracts. The free radical scavenging activity of *Acacia confusa* is reported].

Yen F, Wu T, Lin L, Cham T, Lin C, (2008), Concordance between antioxidant activities and flavonol contents in different extracts and fractions of *Cuscuta chinensis*. *Journal of Food Chemistry*, 108, 455-462. [This study reports on the antioxidant activity of flavones and flavonoids in *Cuscuta chinensis* extracts].

Youdim KA, Spencer JPE, Schroeter H, Rice-Evans CA, (2002), Dietary flavonoids as potential neuroprotectors. *Biological Chemistry*, 383, 503-519. [This study reports on the protective effect of flavonoids on neurological degenerative disorders such as Alzheimer's and Parkinson's disease].

Yui S, Mikami M, Kitahara M, Yamazaki M, (1998), The inhibitory effect of lycorine on tumor cell apoptosis induced by polymorphonuclear leukocyte-derived calprotectin. *Immunopharmacology*, 40, 151–162. [This study reports on the anti-apoptotic activity of the alkaloids lycorine on tumor cells].

Zhang SZ, Yang XN, Morris ME, (2004), Flavonoids are inhibitors of breast cancer resistance protein (ABCG2)-mediated transport. *Journal of Molecular Pharmacology*, 65, 5, 1208-1216. [This study reports on the interaction between flavonoids and the breast cancer resistance protein in cancer cells].

Zola N, Gott B, (1992), Koorie plants, Koorie people. *Traditional Aboriginal food, fibre and healing plants of Victoria*. Koorie Heritage Trust, Melbourne Australia. [A review of the plants traditionally used by Australian Aborigines from Victoria as foods and medicines. This report is of interest to researchers of medicinal plants as well as interested lay persons].

#### **Biographical Sketch**

**Ian Cock** obtained his PhD for studies in reproductive biology/immunology into "Early Pregnancy Factor (EPF)" and very early pregnancy detection from Griffith University, Brisbane, Australia in 1994. Following his PhD studies, Dr Cock undertook postdoctoral studies into cytochrome's P450 and multiple drug interactions in the Department of Biochemistry and in the Department of Physiology and Pharmacology, both at the University of Queensland. He returned to Griffith University as an academic staff member in 1998 and has taught and developed a number of courses across three campuses of Griffith University since this time. His teaching broadly encompasses biochemistry, biological chemistry, cell biology, immunology, plant biology and biotechnology. Specific areas of expertise and interest include metabolism and its regulation, phytochemistry and natural product discovery, redox biochemistry and redox control systems, protein structure/function, enzymology, biomolecular isolation and characterization techniques, and drug bioassays.

Dr Cock currently also leads a research team in the Department of Biomedical and Biophysical Sciences at Griffith University. The Griffith University research team is involved in bioactivity and phytochemical studies into a variety of plant species of both Australian and international origin. The current research interests of this team involve bioactivity, structural and mechanistic studies into the medicinal potential of *Aloe vera*, South Asian and South American tropical fruits, as well as Australia plants including *Scaevola spinescens*, *Pittosporum phylliraeoides*, *Terminalia ferdinandiana* (Kakadu plum), Australian Acacias, Syzygiums, Petalostigmas and *Xanthorrhoea johnsonii* (grass trees). This range of projects has resulted in numerous scientific publications in a variety of peer reviewed journals. Dr Cock is also a member of the editorial boards of four scientific journals, including being the chief and foundation editor of the journal Pharmacognosy Communications.

©Encyclopedia of Life Support Systems (EOLSS)