MODELING OF HYBRID SYSTEMS

Karl Henrik Johansson

Dept. of Signals, Sensors & Systems, Royal Institute of Technology, Sweden

John Lygeros

Department of Electrical and Computer Engineering, University of Patras, Greece

Shankar Sastry

Dept. of Electrical Engineering and Computer Sciences, University of California, Berkeley, USA

Keywords: Hybrid systems; Real-time systems; Dynamical systems; Embedded systems; Hierarchical control; Computer-controlled systems; Switched systems; Automata; Finite state machines; Discrete-event systems; Computer simulation; Large-scale systems

Contents

- 1. Introduction.
- 2. Examples of Hybrid Systems
- 2.1. Water Tank System
- 2.2. Bouncing Ball
- 2.3. Clegg Integrator
- 2.4. Thermostat
- 2.5. Gear Shift Control
- 2.6. Swing-Up of Inverted Pendulum
- 2.7. Computer-Controlled System
- 2.8. Automated Highway System
- 3. Mathematical Models for Hybrid Systems
- 3.1. Modeling Issues
- 3.2. Hybrid Automata
- 3.3. Executions
- 4. Properties of Hybrid Systems
- 4.1. Overview of Issues
- 4.2. Existence of Executions
- 4.3. Uniqueness of Executions
- 4.4. Zeno Executions
- 5. Software Tools
- Acknowledgements
- Glossary
- Bibliography
- **Biographical Sketches**

Summary

The distinguishing characteristic of hybrid systems is the interaction between a continuous-time and a discrete-event component. By modeling these different

components using differential equations and finite state automata, it is possible to represent a wide range of phenomena present in physical and technological systems. This chapter illustrates hybrid dynamics by several simple examples. Some of these examples illustrate properties of hybrid systems not present in purely continuous or purely discrete systems, while others illustrate application domains such as vehicle control and real-time systems. A mathematical model called a hybrid automaton is then introduced, to show how hybrid dynamics can be formally analyzed.

1. Introduction

In the literature, the term "hybrid systems" is used to describe a very wide class of dynamical systems that involve the interaction of heterogeneous data types and dynamics. Of great interest is the class of hybrid systems that arises out of the interaction of continuous dynamics that describe the evolution of a continuous state under differential or difference equations, with discrete dynamics, that describe the evolution of a finite state under automata or other models of computation. This class of hybrid systems has been the focus of intense research activity in recent years. The reason is that it provides a convenient framework for modeling a wide range of engineering systems. For example, the hybrid framework is ideal for modeling systems with multiple time scales, where the fast dynamics. Examples include mechanical systems with collisions, circuits with diodes and switches, chemical processes controlled by valves or pumps, and, most importantly, embedded computation systems, where digital devices interact with an analogue environment.

Another reason for the popularity of hybrid systems is their importance in applications. Methods and tools developed for hybrid systems have already proved useful in a wide range of technological application. Following early work on the verification of digital circuits, the hybrid formalism and tools have been subsequently extended to the verification of embedded software, real-time communication protocols, air traffic control, automotive control, bioengineering, process control, highway systems and manufacturing. Though many of the applications are still too complicated to be addressed in their full generality by existing hybrid tools, impressive progress has been recorded in all of these application areas.

The aim of this chapter is to highlight the diversity of hybrid phenomena that one encounters in physical and technological systems. In Section 2 a number of examples are presented to illustrate the types of issues that arise out of the discrete-continuous interaction and the types of applications that can be addressed using a hybrid approach. We also discuss the common themes that emerge in the study of these examples.

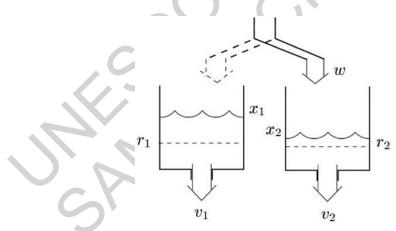
In Section 3 we present a formal mathematical framework, which we call *hybrid automaton*, in which all of these diverse phenomena can be modeled and analyzed. Then, in Section 4, we discuss how one can determine whether models developed in the hybrid automaton framework are reasonable representations of physical reality, or whether they contain fundamental flaws. Software tools for modeling hybrid systems are briefly discussed in Section 5.

2. Examples of Hybrid Systems

Hybrid control systems are a much richer class of systems than ordinary control systems. In a hybrid system there is an interaction between continuous and discrete dynamics. The continuous flow is in general influenced not only by the regular continuous control, but also by the discrete mode. Similarly, the discrete dynamics are affected by both discrete control actions and, indirectly, by the continuous flow. In addition to control inputs, there might be both continuous and discrete disturbances acting on the systems. Therefore, in its full generality, a hybrid control system can be a rather complicated object. In Section 3 we present a mathematical framework that allows one to model a class of hybrid phenomena. First, however, we informally introduce a number of examples, which are chosen to illustrate various characteristics of hybrid dynamics.

2.1. Water Tank System

Consider the two-tank system shown in Figure 1. For $i \in \{1,2\}$, let x_i denote the volume of water in Tank *i* and $v_i > 0$ denote the constant flow of water out of Tank *i*. Let *w* denote the constant flow of water into the system, dedicated exclusively to either Tank 1 or Tank 2 at each time instant. The objective is to keep the water volumes above r_1 and r_2 , respectively, assuming that the water volumes are above r_1 and r_2 initially. This is to be achieved by a controller that switches the inflows to Tank 1 whenever $x_1 \le r_1$ and to Tank 2 whenever $x_2 \le r_2$. The water tank systems can be represented by the hybrid system of Figure 1.



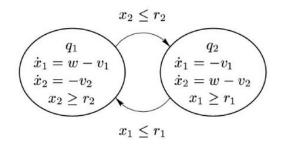


Figure 1: Water tank system and the corresponding hybrid system.

Suppose that at the initial time $x_1 \le r_1$ and $x_2 \le r_2$, and that the inflow if directed to Tank 1 (i.e., the discrete state q of the system is equal to q_1). Then the continuous state flows according to the differential equation in the q_1 state in Figure 1. When the condition $x_2 \le r_2$ (specified on the edge) is fulfilled, a discrete transition takes place. Subsequently, the state resumes flowing according to the q_2 state and so on. Such a trajectory having one continuous component, x, and one discrete component, q, is called an *execution* (sometimes a *run* or a *solution*) of the hybrid system. An execution of the hybrid system is shown in Figure 2.

If $\max(v_1, v_2) < w < v_1 + v_2$, physical intuition suggests that at least one of the water tanks will eventually drain. In the hybrid model this leads to an accumulation of jump instances. This behavior is known as the Zeno phenomenon and is further discussed in Section 4.

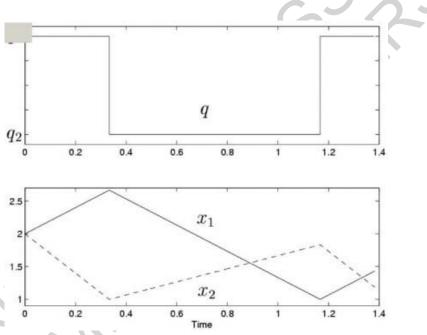


Figure 2: Example of an execution of the water tank hybrid system.

2.2. Bouncing Ball

A model for a bouncing ball can be represented as a simple hybrid system with a continuous state of dimension two $x = (x_1, x_2)$ and a single discrete state (Figure 3). x_1 denotes the vertical position of the ball and x_2 its velocity. The continuous motion of the ball, governed by Newton's laws of motion, is represented by the differential equation in the vertex of the graph, where g denotes the gravitational acceleration. As specified, the equation is only valid as long as $x_1 \ge 0$, i.e., as long as the ball is above the ground. The ball bounces when $x_1 = 0$ and $x_2 \le 0$, which is detailed by the left expression attached to the edge of the graph (\land denotes the logical "and"). At each bounce, the ball loses a fraction of its energy. This is represented by the

equation $x_2 := -cx_2$, where $c^2 \in [0,1]$ is the coefficient of restitution. (The notation ": =" should be interpreted as if x_2 is reset to the value $-cx_2$ at the transition. The *reset map* is formally defined in Section 3.)

Starting at a point (x_1, x_2) with $x_1 > 0$, the continuous state flows according to the vector field as long as the condition $x_1 \ge 0$ is fulfilled. When $x_1 = 0$ and $x_2 \le 0$, a discrete transition takes place and the continuous state is reset to $x_2 := -cx_2(x_1)$ remains constant). Subsequently, the state resumes flowing according to the vector field and so on.

For this example, it is easy to see that for $c \in (0,1)$ there is an accumulation point for the times of the discrete jumps. In other words, the ball bounces infinitely many times in a finite time interval. The bouncing ball hence exhibit Zeno phenomenon, similar to the water tank system. Note however that the continuous state is constant at discrete transitions for the water tank system (the water volumes do not change during the switch of the inflow), while for the bouncing ball system the continuous state makes a jump.

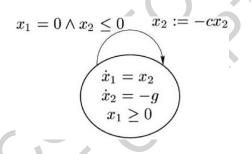


Figure 3: A hybrid system modeling bouncing ball.

2.3. Clegg Integrator

Many classical control strategies involve mode switching and other discontinuous control actions. Examples include anti-windup schemes, gain scheduling and sliding model control. One motivation for hybrid control models is to include all these strategies within a single mathematical framework. Here we describe a classical fix in process control, where the state of the integrator in the PID controller (see *Design Methods for Digital Controllers, Sample-Rate*) is reset whenever its input crosses zero. This so called Clegg integrator was invented by J.C. Clegg in 1958.

Let e be the input to the Clegg integrator and x the integrator state. The Clegg Integrator can be described by

$$\dot{x}(t) = e(t)$$
 and $x(t+) = 0$, if $e(t) = 0$,

where the plus sign indicates that x is set to zero directly after e becomes zero. Figure 4 shows a hybrid model for the same set of equations. The hybrid system has the input e and the output x.

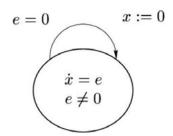


Figure 4: Hybrid system illustrating the Clegg Integrator.

The advantage of using a Clegg Integrator compared to an ordinary integrator is that it gives less phase lag, and thus in many applications improved stability margin. Using the describing function method (see *Describing Function Method*) it is easy to show that the Clegg Integrator gives 38 degrees phase lag, compared to 90 degrees of an ordinary integrator. A disadvantage with the Clegg Integrator is that it may induce oscillations.

2.4. Thermostat

Consider the control problem of maintaining the temperature of a room at some desired level (say 19 degrees Celsius). Assume that a thermostat is used as a controller, but that we do not have an exact model of how the thermostat functions. It is only known that the thermostat turns on the radiator when the temperature is between 16 and 18 degrees and it turns the radiator off when the temperature is between 20 and 22. This heating system can be modeled as the hybrid system in Figure 5, where x denotes the temperature and the two discrete states correspond to the radiator being off and on.

In this example, there is some uncertainty about when a transition takes place. We know that this will happen when the temperature is in the intervals [16,18] and [20,22], but not exactly when. Let us elaborate on how this ambiguity is captured by the hybrid system model. (A formal description is given in Section 3.) Note that there are three components associated with the discrete dynamics: (1) the *domains* $x \ge 16$ and $x \le 22$, which constrain the values of the continuous state in the corresponding discrete state; (2) the *guard conditions* $x \le 18$ and $x \ge 20$, which determine when a discrete transition is allowed to happen (is *enabled*); and (3) the *reset map* $x \mapsto x$, which specifies the relation between the old and the new continuous state when a transition takes place (which in this example is equal to the identity map, but for the bouncing ball, for example, is $(x_1, x_2) \mapsto (x_1, -cx_2)$).

The interpretation is as follows: as long as the continuous state x belongs to a domain, continuous evolution may continue (the temperature may continue to increase/decrease according to the differential equation). When x enters a guard, a discrete jump may take place (the radiator may be switched on/off). For the thermostat system this means that if, for example, the state is (q, x) = (no heating, 19) then continuous evolution may continue. If the state is (q, x) = (no heating, 17) either continuous evolution can continue, or a discrete jump to state (q, x) = (heating, 17) can take place. Finally, if the state is (q, x) = (no heating, 17) can take place. Finally, if the state is (q, x) = (no heating, 16), a discrete jump must take place, because continuous evolution would lead x outside the domain.

The thermostat hybrid system is *non-deterministic*, in the sense that for a given initial condition it accepts a whole family of different executions. A formal definition of a hybrid systems and its evolution is given in Section 3, and determinism is discussed in Section 4.

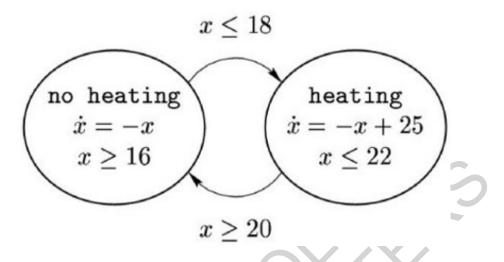


Figure 5: Hybrid system modeling a thermostat and the heating of a room.

TO ACCESS ALL THE **25 PAGES** OF THIS CHAPTER, Click here

Bibliography

Alur R., Courcoubetis C., Halbwachs N., Henzinger T.A., Ho P.H., Nicollin X., Olivero A., Sifakis J., Yovine S. (1995). The algorithmic analysis of hybrid systems. Theoretical Computer Science 138(1), 3-34. [Presents a framework for formal specification and algorithmic analysis of hybrid systems. Particular focus on systems for which the continuous evolution follows piecewise-linear trajectories.].

Alur R., Henzinger T.A. (1997). Modularity for timed and hybrid systems. In A. Mazurkiewics, J. Winkowski, eds., CONCUR 97: Concurrency Theory, vol. 1243 of Lecture Notes in Computer Science, pp. 74-88, Springer-Verlag. [Discusses modular and Zeno hybrid systems from a computer science perspective. Uses the tank example in Section 2.4.].

Antsaklis P.J. (Editor) (2000). Special issue on hybrid systems: Theory and applications. IEEE Proceedings 88(7). [Collection of some recent work on hybrid systems.].

Åström K.J., Furuta K. (2000). Swinging up a pendulum by energy control. Automatica 36, 287-295. [Hybrid control strategy for an unstable laboratory process, see Section 2.6.].

Aubin J.P., Lygeros J., Quincampoix M., Sastry S., Seube N. (2002). Impulse differential inclusions: A viability approach to hybrid systems. IEEE Transactions on Automatic Control 47(1), 2-20.

Balluchi A., Benvenuti L., Di Benedetto M.D., Pinello C., Sangiovanni-Vincentelli A. (2000). Automotive engine control and hybrid systems: Challenges and opportunities. IEEE Proceedings 88(7),

888-912. [Hybrid control problems in automotive engine control.].

Bemporad A., Morari M. (1999). Control of systems integrating logic dynamics and constraints. Automatica 35(3), 407-427.

Branicky M.S., Borkar V.S., Mitter S.K. (1998). A unified framework for hybrid control: Model and optimal control theory. IEEE Transactions on Automatic Control 43(1), 31-45.

Brockett R.W. (1993). Hybrid models for motion control systems. In H. Trentelman, J. Willems, eds., Essays in Control: Perspectives in the Theory and Its Applications, pp. 29-53, Birkhäuser, Boston. [Introduces the use of hybrid systems for the modelling of motion control systems. Poses the problem discussed in Section 2.5.].

Chutinam A., Krogh B. (1999). Verification of polyhedral-invariant hybrid automata using polygonal flow pipe approximations. In F.W. Vaandrager, J.H. van Schuppen, eds., Hybrid Systems: Computation and Control, no. 1569 in LNCS, pp. 76-90, Springer Verlag.

Clegg J.C. (1958). A nonlinear integrator for servomechanisms. Transactions of AIEE, Part II 77, 41-42. [Presents a modification of the integrator in PID control, which is known as the Clegg Integrator, see Section 2.2.].

Deshpande A., Gollu A., Semenzato L. (1998). The SHIFT programming language for dynamic networks of hybrid automata. IEEE Transactions on Automatic Control 43(4), 584-587.

Engell S., Kowalewski S., Schulz C., Stursberg O. (2000). Continuous-discrete interactions in chemical processing plants. IEEE Proceedings 88(7), 1050-1068. [Hybrid systems aspects of chemical process control, including modeling, validation and scheduling.].

Filippov A.F. (1988). Differential Equations with Discontinuous Righthand Sides. Kluwer Academic Publishers. [Classical text on non-smooth dynamical systems.].

Fuller A.T. (1960). Relay control systems optimized for various performance criteria. In First World Congress IFAC, Moscow. [Discusses an optimal control problem that leads to infinitely many controller switchings in finite time.].

Hedlund S., Rantzer A. (1999). Optimal control of hybrid systems. In Proc. 38th IEEE Conference on Decision and Control, Phoenix, AZ. [Presents a computational solution to the problem discussed in Section 2.5.].

Heemels M. (1999). Linear Complementarity Systems. Ph.D. thesis, University of Eindhoven. [Discusses a class of hybrid systems with linear continuous dynamics in each discrete state.].

Johansson K.H., Egerstedt M., Lygeros J., Sastry S. (1999). On the regularization of Zeno hybrid automata. System & Control Letters 38, 141{150. [Discusses Zeno hybrid systems from a control perspective. The examples in Sections 2.1 and 2.4 are analysed.].

Lemmon M. (2000). On the existence of solutions to controlled hybrid automata. In B. Krogh, N. Lynch, eds., Hybrid Systems: Computation and Control, vol. 1790 of Lecture Notes in Computer Science, Springer-Verlag. [Studies existence of executions of hybrid systems having linear continuous dynamics in each discrete state.].

Lygeros J., Godbole D.N., Sastry S. (1998). A verified hybrid controller for automated vehicles. IEEE Transactions on Automatic Control 43(4), 522-539. [Application of hybrid systems to automated highway systems.].

Lygeros J., Johansson K.H., Simic S.N., Zhang J., Sastry S. (2003). Dynamical properties of hybrid automata. IEEE Transactions on Automatic Control 48(1), 2-17.

Lynch N., Segala R., Vaandrager F., Weinberg H. (1996). Hybrid I/O automata. In Hybrid Systems III, no. 1066 in LNCS, pp. 496-510, Springer Verlag.

Mattsson S.E., Andersson M., Åström K.J. (1993). Object-oriented modelling and simulation. In D.A. Linkens, ed., CAD for Control Systems, chap. 2, pp. 31-69, New York: Marcel Dekker Inc. [Discusses an object-oriented modelling paradigm for multi-domain systems.].

Mattsson S.E., Otter M., Elmqvist H. (1999). Modelica hybrid modeling and efficient simulation. In IEEE Conference on Decision and Control, Phoenix, AZ. [Focus on challenges in simulating hybrid systems.

Illustrations are done in Modelica, an object-oriented language for modelling of large heterogeneous physical systems.].

Nerode A., Kohn W. (1993). Models for hybrid systems: Automata, topologies, stability. In Hybrid Systems, no. 736 in LNCS, pp. 317-356, Springer Verlag.

Pepyne D.L., Cassandras C.G. (2000). Optimal control of hybrid systems in manufacturing. IEEE Proceedings 88(7), 1108-1123. [Application of hybrid systems to manufacturing processes.].

Tavernini L. (1987). Differential automata and their discrete simulators. Nonlinear Analysis, Theory, Methods & Applications 11(6), 665-683. [Discusses well-posedness of a class of hybrid systems called differential automata.].

Tomlin C., Pappas G., Sastry S. (1998). Conflict resolution for air traffic management: a case study in multi-agent hybrid systems. IEEE Transactions on Automatic Control 43(4), 509-521. [Air traffic management posed as a hybrid control problem.].

Utkin V.I. (1992). Sliding Modes in Control Optimization. Springer-Verlag, Berlin. [Presents control design method based on discontinuous control.].

van der Schaft A.J., Schumacher J.M. (1998). Complementarity modeling of hybrid systems. IEEE Transactions on Automatic Control 43(4), 483-490. [A class of hybrid systems with certain type of discrete transitions, which is, for example, suitable for modeling electrical circuits with ideal diodes.].

van der Schaft A.J., Schumacher J.M. (2001). Compositionality issues in discrete, continuous, and hybrid systems. International Journal of Robust and Nonlinear Control 11(5), 417-434. [Discusses the importance of compo sition in the analysis of complex systems. Examples are taken from continuous-time, discrete-event and hybrid systems.].

Varaiya P. (1993). Smart cars on smart roads: Problems of control. IEEE Transactions on Automatic Control 38(2), 195-207. [Application of hybrid systems to automated highway systems. Discusses relation between hybrid systems and hierarchical control structures.].

Zelikin M.I., Borisov V.F. (1994). Theory of Chattering Control. Springer-Verlag. [Analyses optimal control problem leading to Zeno behaviour.].

Zhang J., Johansson K.H., Lygeros J., Sastry S. (2001). Zeno hybrid systems. International Journal of Robust and Nonlinear Control 11(5), 435-451. [Presents properties of Zeno hybrid systems, see Section 4.3.].

Biographical Sketches

Karl Henrik Johansson received the M.S. and Ph.D. degrees in electrical engineering, both from Lund University, Lund, Sweden, in 1992 and 1997, respectively. He held positions as Assistant Professor at Lund University (1997-1998) and as Visiting Research Fellow at the University of California, Berkeley (1998-2000). Currently, he is an Associate Professor in the Department of Signals, Sensors and Systems at the Royal Institute of Technology, Stockholm, Sweden. His research interests are in hybrid and switched systems, distributed embedded control, and applications in communication networks and automotive industry. Dr. Johansson received the Young Author Prize of the IFAC World Congress in 1996, the Peccei Award from IIASA, Austria, in 1993, and a Young Researcher Award from Scania, Sweden, in 1996.

John Lygeros completed a B.Eng. degree in Electrical Engineering in 1990 and an M.Sc. degree in Control in 1991, both at Imperial College, London. He then obtained a Ph.D. in 1996, from the Electrical Engineering and Computer Sciences department, University of California, Berkeley. He held a series of postdoctoral research appointments at the National Automated Highway Systems Consortium, M.I.T., and U.C. Berkeley. In parallel, he also worked as a part time Research Engineer at SRI International, and as a visiting professor at the Mathematics Department of the Universite de Bretagne Occidentale, France. Between 2000 and 2003 he was a University Lecturer at the Department of Engineering, University of Cambridge, Cambridge U.K. and a Fellow of Churchill College. Since March 2003 he has been an Assistant Professor at the Department of Electrical and Computer Engineering, University of Patras, Patras, Greece. His research interests include modeling, analysis and control of hierarchical, hybrid and

stochastic systems, with applications to large-scale systems such as automated highways and air traffic management

Shankar Sastry received the Ph.D. degree from the University of California, Berkeley, in 1981. He became Chairman, Department of Electrical Engineering and Computer Sciences, the University of California, Berkeley, in January 2001. The previous year, he served as Director of the Information Technology Office at the Defense Advanced Research Programs Agency (DARPA). From 1996 to 1999, he was the Director of the Electronics Research Laboratory at the University of California, Berkeley, an organized research unit on the Berkeley campus conducting research in computer sciences and all aspects of electrical engineering. During his Directorship from 1996 to 99, the laboratory grew from 29 M to 50 M in volume of extra-mural funding. He is a Professor of Electrical Engineering and Computer Sciences and a Professor of Bioengineering. He was on the faculty of the Massachusetts Institute of Technology (MIT), Cambridge, as an Assistant Professor from 1980 to 1982, and Harvard University, Cambridge, MA, as a chaired Gordon Mc Kay Professor in 1994. He has held visiting appointments at the Australian National University, Canberra, the University of Rome, Italy, Scuola Normale and University of Pisa, Italy, the CNRS laboratory LAAS, Toulouse, France (poste rouge), Professor Invite at Institut National Polytechnique de Grenoble, France (CNRS laboratory VERIMAG), and as a Vinton Hayes Visiting Fellow at the Center for Intelligent Control Systems at MIT. His areas of research are embedded and autonomous software, computer vision, computation in novel substrates such as DNA, nonlinear and adaptive control, robotic telesurgery, control of hybrid systems, embedded systems, sensor networks, and biological motor control. Nonlinear Systems: Analysis, Stability and Control (New York: Spring-Verlag, 1999) is his latest book, and he has coauthored over 250 technical papers and six books. He has coedited Hybrid Control II, Hybrid Control IV, Hybrid Control V (New York: Springer-Verlag, 1995, 1997, and 1999, respectively). Hybrid Systems: Computation and Control (New York: Springer-Verlag, 1998), and Essays in Mathematical Robotics (NewYork: Springer-Verlag IMA Series). Books on Embedded Software and Structure from Motion in Computer Vision are in progress.

Dr. Sastry has served as Associate Editor for numerous publications, including the IEEE Transactions on Automatic Control, IEEE Control Systems Magazine, IEEE Transactions on Circuits and Systems, the Journal of Mathematical Systems, Estimation, and Control, the IMA Journal of Control and Information, the International Journal of Adaptive Control and Signal Processing, and the Journal of Biomimetic Systems and Materials. He was elected into the National Academy of Engineering in 2001 "for pioneering contributions to the design of hybrid and embedded systems." He also received the President of India Gold Medal in 1977, the IBM Faculty Development award for 1983-1985, the National Science Foundation Presidential Young Investigator Award in 1985, and the Eckman Award of the of the American Automatic Control Council in 1990, an M. A. (honoris causa) from Harvard University, Cambridge, MA, in 1994, the distinguished Alumnus Award of the Indian Institute of Technology in 1999, and the David Marr prize for the Best Paper at the International Conference in Computer Vision in 1999.