# SOIL-FOUNDATION-STRUCTURE INTERACTION ANALYSIS

#### Tahmeed M. Al-Hussaini

Department of Civil Engineering, Bangladesh University of Engineering and Technology, Dhaka-1000, Bangladesh

**Keywords:** Soil-Structure Interaction, foundation response, soil modeling, numerical analysis, shallow foundation, deep foundation, static load, modulus of subgrade reaction, dynamic load, machine foundation, dynamic impedance, inertial interaction, kinematic interaction, seismic response of structure, moving loads, ground vibration, vibration isolation, seismic design

#### Contents

- 1. Introduction
- 1.1. Soil-Structure Interaction
- 1.2. Static and Dynamic Loading Effects
- 2. Static Soil-Structure Interaction Analysis
- 2.1. Modeling of Soil
- 2.2. Analytical Solutions
- 2.3. Numerical Techniques
- 2.4. Applications to Shallow Foundations
- 2.5. Applications to Deep Foundations
- 2.6. Applications to Other Structures
- 3. Dynamic Soil-Structure Interaction Analysis
- 3.1. Dynamic Impedance
- 3.1.1. Numerical Techniques for Computation of Dynamic Impedance
- 3.1.2. Dynamic Impedance of Surface and Embedded Foundation
- 3.1.3. Dynamic Impedance of Single Pile and Pile Groups
- 3.2. Applications to Machine Foundation (Harmonic Loading) Problems
- 3.3. Reduction of Ground-Borne Vibrations
- 3.4. Applications in Earthquake Engineering
- 3.4.1. Inertial Interaction and Kinematic Interaction
- 3.4.2. Numerical Analysis of Soil-Structure System
- 3.4.3. SSI Effects on Structural Seismic Response
- 3.4.4. Site-City Interaction Effects on Ground Motion
- 3.4.5. Base Isolation Isolating Structure from Foundation
- 3.5. Applications to Moving Load (Traffic) Problems
- Acknowledgement
- Glossary
- Bibliography

Biographical Sketch

#### Summary

Soil-structure interaction (SSI) analysis sheds light on the response of foundations on deformable soil media. Soil deformation due to foundation loading may affect the stresses in the foundation and adjoining structural elements, which may have important

design implications. Most widely used model for static SSI analysis involves using independent Winkler springs to represent soil reaction. A better model is definitely the elastic continuum model involving more rigorous analysis procedures but this method requires correct assessment of soil parameters which may be a challenging task in itself. Some analytical closed form solutions exist for specific problems of beam foundation, plates and pile foundations, some for Winkler foundation and some for elastic continuum. There are also other models, the so-called two parameter elastic model, which are improvements over the Winkler spring offering some continuity (connection) between Winkler springs, however they have not been popular, possibly due to additional mathematical complexities. Dynamic soil-structure interaction (DSSI) consists of three different physical processes. First, soil flexibility results in an increase of the structure period compared to fixed base structure. Secondly, the soil acts as an energy dissipation medium mainly through radiation damping. Third, stiffness of the foundation may impede the incident seismic waves producing a ground motion different from the free-field motion. The first two processes constitute inertial interaction, while the third one is known as kinematic interaction. The first step in the study of a DSSI problem is the evaluation of the complex-valued dynamic impedances (representing stiffness and damping) of the foundation. Simplified methods exist for the determination of dynamic impedance for different types of foundations under different soil conditions using simple equations and charts, but for the general case, rigorous numerical methods may be required. In most cases, only inertial interaction is considered and kinematic interaction is ignored. Finite element method (FEM) and Boundary element method (BEM) have been used extensively for studying problems involving DSSI. More research on DSSI effects is needed so that it can be incorporated in greater detail and clarity in seismic design codes.

## 1. Introduction

## **1.1. Soil-Structure Interaction**

Civil engineering structures are built on soil (or rock) formations, and the loads acting on the structures are transmitted to the supporting soil through foundation elements such as footings, raft, piles etc. The imposed loads cause deformation in the supporting soil which may in turn modify stresses in the foundation and superstructure. This interaction between soil and foundation affecting the stresses in different structural elements (including foundation) may be defined as soil-foundation-structure interaction, more commonly known as soil-structure interaction (SSI). As an example of soil-structure interaction analysis commonly practiced, mat foundation is considered as a slab resting on springs (representing soil). Conventional design practice for ordinary structures usually neglect soil-structure interaction effects, but for important structures it may be considered in the design. The scope of soil-structure interaction includes retaining walls, buried pipe lines, bridge abutments, tunnels etc. This chapter will, however, primarily treat foundations.

## **1.2. Static and Dynamic Loading Effects**

Based on the type of loadings, soil-structure interaction problems may be broadly classified into two different classes: (i) Static soil-structure interaction, dealing with

static loads acting on the structure and (ii) Dynamic soil-structure interaction dealing with the case of dynamic loads. The two classes of problems are fundamentally different with characteristically different analysis procedures.

#### Static SSI

The interaction between soil and foundation of a structure due to static loads acting on the structure may be defined as "static soil-structure interaction". It is common practice to omit the word "static", hence the term "soil-structure interaction" or SSI may be used.

The primary difficulty in soil-structure interaction problem lies in the determination of the contact pressure between the foundation and the soil. Conventional foundation design may overcome this difficulty by adopting some arbitrary simplification such as assuming contact pressure to be linear. While such assumptions may be considered satisfactory for preliminary studies or unimportant foundation elements, they should not be used for the analysis of important structures.

Description of the condition of the interface between soil and foundation presents a difficult task. Most structural foundations will exhibit some frictional characteristics at the interface. On the other hand, the frictional forces will also have limiting values due to finite strength of the soil. In addition, factors such as pore water pressure, nature of loads on the foundation, foundation flexibility and time-dependent effects may influence the condition at the interface. It may therefore be prudent to consider the two extreme cases of interface behavior ranging from the completely smooth (frictionless) to the completely adhesive (friction) case. The assumption of smooth contact considerably simplifies the analysis of the interaction problem. In general, the effect of adhesion or friction is to reduce the settlement of a foundation (Shield and Anderson, 1966).

## **Dynamic SSI**

The interaction between soil and foundation of a structure due to dynamic loads acting on the structure or due to incident seismic waves (propagating through the supporting soil) may be defined as dynamic soil-structure interaction (DSSI). The importance of considering DSSI effect is briefly discussed. For ease of discussion, hereafter in this chapter, SSI will be used to represent both static and dynamic loading cases. The dynamic characteristics of a structure resting on flexible soil are different when compared to the same structure resting on a rigid support. The flexibility of soil results in longer fundamental period of the structure. Also part of the vibrational energy of the flexibly supported structure is dissipated into the supporting and surrounding soil by radiation of waves as well as by hysteretic action of soil. Considering the case of propagating seismic waves through the soil, the presence of the relatively rigid foundation may scatter the incident seismic wave thereby producing a base motion different from the free-field motion.

## 2. Static Soil-Structure Interaction Analysis

## 2.1. Modeling of Soil

The most simple soil model assumes linear elastic behavior of the supporting soil. While it is recognized that this assumption may not be always rigorously satisfied by natural soil, linear elastic behavior considerably reduces the analytical complexity and provides useful information to many practical problems of foundation engineering which would otherwise be intractable.

There are several approaches for modeling soil behavior in soil-structure interaction analysis: (i) Winkler Model where soil is represented by single parameter spring elements attached to the foundation (ii) Elastic Continuum Model where soil is represented as an elastic continuous medium (iii) Two-Parameter Model where soil is represented by two-parameter shear-coupled springs. (iv) Three-Parameter Model where soil is represented by three parameter double layer shear-coupled springs

## Winkler Model

Winkler Model represents the simplest model incorporating linear elastic behavior of the soil. In this model, soil is represented by a set of closely spaced linear elastic independent springs (Winkler, 1867) attached to the foundation. It is based on the assumption that load acting at a point on the foundation causes soil displacement at that point only. This assumption is not correct since displacements at one point are influenced by forces at other points due to the continuity of the soil medium. Furthermore, it is also difficult to obtain a realistic value of the spring constant. In spite of such limitations, Winkler springs have been widely used due to its mathematical simplicity and the fact that in more advanced analysis the accuracy may often be lost due to uncertainty in the soil parameters. Figure 1(a) shows Winkler model for rigid foundation (foundation does not deform) while Figures 1(b,c) represent flexible foundation (foundation is free to deform). Another limitation of Winkler foundation is that for uniform loading, the settlement of a flexible foundation on Winkler springs is uniform as shown in Figure1(b), which is incorrect. The single parameter elastic spring constant of Winkler spring is determined from an estimated or measured value of the modulus of subgrade reaction k which is defined as the pressure q required to cause a soil deflection *w* of unity:

$$q(x, y) = kw(x, y) . \tag{1}$$

The modulus of subgrade reaction can be evaluated from typical plate load tests where vertical load is applied on 1'x1' footing (plate) resting on the soil and resulting settlement is measured. The modulus of subgrade reaction  $(k_1)$  thus obtained is valid for a foot (0.3m) wide footing. Corrections need to be applied for larger size footings used for structures. A simple correction may be based on the stress bulb concept. Larger size footings produce larger stress bulbs and thus influence larger depths of soil; hence the soil deformation (settlement) is larger. For a B m by B m square footing in a homogeneous cohesive soil with uniform elastic modulus, the modulus of subgrade

reaction can be estimated as  $k = k_1 (0.3/B)$ . In cohesionless soils, the elastic deformation modulus increases with depth due to larger confining stresses and k may estimated (Terzaghi and Peck, 1967) as  $k = k_1 \left[ \left( B + 0.3 \right) / 2B \right]^2$ or as be  $k = k_1 (0.3/B)^n$  where n = 0.4 to 0.7. Bowles (1997) prefers not to use these relationships and instead recommends using the expression:  $k = k_1[0.3E'_1I_{S1}I_{F1} / (BE'I_SI_F)]$ . This comes from theory of elasticity based solutions for the settlement of a rectangular footing with flexible base on the surface of an elastic half-space. Here,  $E' = (1 - v^2) / E$  is a function of the stress-strain modulus E and Poisson's ratio v. The shape influence factor  $I_s$  is a function of L/B and H/B ratios and v, where the foundation size is  $L \times B$  and H is the soil stratum depth causing settlement. The depth influence factor  $I_{\rm F}$  is a function of L/B and H/B ratios and v, where the foundation base is at a depth D .  $E'_1I_{S1}$  and  $I_{F1}$  correspond to the 1'x1' plate load test. According to Bowles (1997), the stress-strain modulus E may be estimated as the weighted average of  $\beta_i$  within the stratum depth H causing settlement, where H is equal to 5B below the foundation base or the stratum depth to a hard (with 10 times higher E) stratum, whichever is smaller. If  $q_{ult}$  is the bearing pressure (kPa) causing a foundation settlement of say 1" (0.025m), this means k (kN/m<sup>3</sup>) can be expressed as  $k = 40q_{\text{ult}}$ . Considering  $q_{\text{ult}} = q_a(F_S)$ , k may be given as  $k = 40q_a(F_S)$  where  $q_a$  is the allowable bearing pressure and  $F_{\rm S}$  is the factor of safety. Different approaches for obtaining values of modulus of subgrade reaction k have been discussed. As a further check, typical values of modulus of subgrade reaction for different types of soil given in Bowles (1997) or Das (2007) may be used as a guide. Typical values for  $k_1$  given by Das (2007) for sand ranges from 8 to 375 MN/m<sup>3</sup> and for clay (undrained shear strength 50 to more than 200 kPa) ranges from 12 to more than 50 MN/m<sup>3</sup>. Analytical closedform solutions exist only for simplified problems of SSI. Numerical methods may be needed to solve practical problems of structural foundations supported by Winkler springs, where the analysis may be done with or without considering the superstructure.

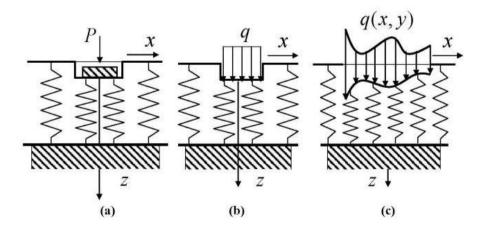


Figure 1. Winkler model: (a) rigid foundation (b) flexible foundation (uniform load) (c) flexible foundation (non-uniform load)

## **Elastic Continuum Model**

In the elastic continuum approach, the soil is considered as a continuous medium with elastic properties. In general, the application of the continuum theory of classical elasticity to solve soil-foundation interaction problems presents considerable mathematical complexity. Theoretical closed-form solutions exist only for few special idealized cases. For practical problems, numerical methods have been used.

Boussinesq (1885) did the pioneering work for the elastic continuum approach by obtaining solutions to the problem of a concentrated force acting normal to the surface of a semi-infinite homogeneous isotropic elastic half-space. Solutions of the axisymmetric problem of a loaded circular plate resting on an elastic half-space can be obtained by using the Boussinesq solution and employing Hankel integral transform techniques or a method of superposition. A similar technique can be employed for the analysis of the two-dimensional problem of an elastic half-plane subjected to a uniform loading of finite width (strip loading) by making use of Flamant's problem (Timoshenko and Goodier, 1970) for line load acting on the surface of a half-plane.

#### **Two-Parameter Elastic Models:**

The inherent deficiencies of the Winkler model in representing the continuous behavior of soil and the mathematical complexities of the elastic continuum model have led to the development of other simplified soil models. Such models have two independent elastic constants and attempt to provide some form of continuity between springs. Four such models are introduced below

(a) Filonenko-Borodich Model: Continuity between the individual Winkler springs is introduced by connecting them to a thin elastic membrane (Figure 2) under a constant tension T (Filonenko-Borodich: 1940, 1945). This results in the addition of a tension term in the relationship between the deflection w and pressure q:

$$q(x, y) = kw(x, y) - T\nabla^2 w(x, y), \qquad (2)$$

where 
$$\nabla^2 = \frac{\partial^2}{\partial x^2} + \frac{\partial^2}{\partial y^2}$$
.

For two-dimensional (plain strain) problems, Eq. (2) reduces to:

$$q(x) = kw(x) - T \frac{d^2 \left\{ w(x) \right\}}{dx^2}$$
(2a)

(b) Hetenyi Model: In this model proposed by Hetenyi (1946), interaction between the Winkler springs is accomplished by connecting the springs to an elastic plate. The corresponding pressure-deflection relationship is given as:

STRUCTURAL ENGINEERING AND GEOMECHANICS - Soil-Foundation-Structure Interaction Analysis - Tahmeed M. Al-Hussaini

$$q(x, y) = kw(x, y) - D\nabla^4 w(x, y), \qquad (3)$$

where,  $D = E_p h^3 / (12(1-n_p^2))$  is the flexural rigidity of the plate.

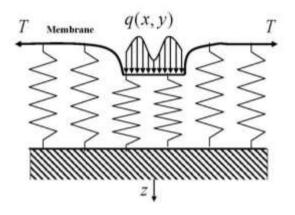


Figure 2. Filonenko-Borodich model

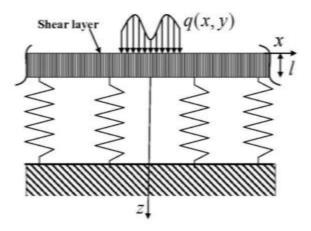


Figure 3. Pasternak model

(c) Pasternak (1954) Model: The spring elements are connected to a layer (Figure 3) of incompressible vertical elements which deform in transverse shear only. If the shear modulus of the layer is G, the relationship is similar to Eq. (2) with G replacing T.

(d) Vlazov and Leontiev Model: This two-parameter model is derived starting from the elastic continuum model. Simplifying assumptions are made with respect to the distribution of displacements such as w(x, z) = w(x)h(z). The variational method is applied (Vlazov and Leontiev, 1966) to obtain soil response function similar in form with Eq. (2) where k and T is obtained as a function of soil elastic constants E,  $\nu$  and distribution function h(z).

## **Three-Parameter Elastic Models:**

As another improvement over the Winkler spring, three-parameter soil model has been developed by Kerr. Here, soil is represented as two layers of linearly deforming springs interconnected by a thin, incompressible shear layer. The corresponding pressure-deflection relationship is given as:

$$\left(1 + \frac{k_2}{k_1}\right)q(x) - \frac{G}{k_1}\left(\frac{d^2\{q(x)\}}{dx^2}\right) = k_2w(x) - G\frac{d^2\{w(x)\}}{dx^2},$$
(4)

where,  $k_1, k_2$  are the spring constants and G is the shear coupling constant.

## 2.2. Analytical Solutions

Closed-form solutions obtained for the so-called classical "Beam on Elastic Foundation" problems may be considered as the starting point for soil-structure interaction research. According to the terminology used here, this problem may be renamed as "Beam Foundation on Elastic Soil".

## **Beam on Winkler Spring**

Let us first consider the simple model of a straight beam of width *B* supported along its entire length by Winkler springs. Classical treatment of this problem has been given by Hetenyi (1946). If w(x) is the vertical deflection of the beam subjected to a vertical load of intensity p(x), the reaction at any point x is given as q(x) = kw(x), where k is the modulus of subgrade reaction. Considering equilibrium of a beam element and using Bernoulli-Euler beam theory, the following differential equation is obtained:

$$E_b I_b \frac{d^4 w(x)}{dx^4} + Bkw(x) = Bp(x), \qquad (5)$$

where,  $E_{\rm b}$  and  $I_{\rm b}$  represent Young's Modulus and Moment of Inertia respectively of the beam. This equation is also applicable for the plane strain problem, where a beam of width *B* is subjected to state of cylindrical bending, with  $E_{\rm b}I_{\rm b}$  to be replaced by  $E_{\rm b}Bh^3/12(1-\upsilon_{\rm b})$ . This term represents the flexural rigidity of the strip,  $\upsilon_{\rm b}$  is the Poisson's ratio of the beam material. The homogenous solution of Eq.(5) is:

$$w(x) = e^{\lambda x} \left( A_1 \cos \lambda x + A_2 \sin \lambda x \right) + e^{-\lambda x} \left( A_3 \cos \lambda x + A_4 \sin \lambda x \right), \tag{6}$$

where,  $\lambda = (Bk/4E_bI_b)^{0.25}$ .  $A_1, A_2, A_3, A_4$  can be determined using appropriate boundary conditions at the ends of the beam for any particular external load p(x). The parameter  $\lambda^{-1}$  known as the characteristic length, is indicative of the relative stiffness

of foundation (beam) and soil, and appears to have a significant influence on the deflected shape of the beam. For some idealized problems, closed-form solutions for beam deflection have been obtained applying appropriate boundary conditions. Some results for infinite beam on Winkler springs are given in Table 1.

Hetenyi (1946) presents analytical solutions for many cases of practical interest related to finite beams on Winkler medium. It is convenient to consider the finite beam as a part of the infinite beam and to employ the method of superposition using the solutions of the appropriate infinite beam problem. Unknown forces (shear force or moment) are applied at points corresponding to the ends of the finite beam. These forces are evaluated from four simultaneous equations so as to satisfy necessary boundary conditions at ends of the finite beam. Hetenyi (1946) has also shown the use of other methods to solve the finite beam problem namely method of initial parameters and strain energy method. In the method of initial parameters, the general form of deflected shape of the beam is considered and the constants  $A_1$ ,  $A_2$ ,  $A_3$ ,  $A_4$  in Eq. (6) are evaluated in terms of boundary conditions at end of the finite beam. In the strain energy method, energy, not force has the primary role and the balance of energies is accomplished using variational methods. This method can be extended to take into account variations in  $E_{\rm b}I_{\rm b}$  or k along the beam length. The strain energy method provides a useful alternative technique for the analysis of foundation interaction problems where governing differential equations and their solutions cannot be represented in simple forms.

Beam Response Parameter	Infinite Beam subjected to concentrated load P at origin	Infinite Beamsubjected toconcentratedmoment $M_0$ atorigin	Infinite Beam subjected to uniformly distributed load $p$ over finite length (a+b) of beam
<b>Deflection,</b> $w(x)$	$\frac{P\lambda}{2Bk}A_{\lambda x}$	$\frac{M_0\lambda^2}{Bk}B_{\lambda x}$	
<b>Rotation,</b> $\theta(x)$	$-\frac{P\lambda^2}{Bk}B_{\lambda x}$	$\frac{M_0\lambda^3}{Bk}C_{\lambda x}$	
Moment, $M(x)$	$\frac{P}{4\lambda}C_{\lambda x}$	$\frac{M_0}{2}D_{\lambda x}$	
<b>Deflection</b> <i>w</i> <b>below loaded area</b>			$\frac{p}{2k} \left( 2 - D_{\lambda a} - D_{\lambda b} \right)$
Rotation $\theta$ below loaded area			$\frac{p\lambda}{2k} (A_{\lambda a} - A_{\lambda b})$
$A_{\lambda x} = e^{-\lambda x} \left( \cos \lambda x + \sin \lambda x \right), \qquad B_{\lambda x} = e^{-\lambda x} \sin \lambda x, \qquad C_{\lambda x} = e^{-\lambda x} \left( \cos \lambda x - \sin \lambda x \right),$			
$D_{\lambda x} = e^{-\lambda x} \cos \lambda x$			

Table 1. Analytical solutions of Hetenyi (1946) for infinite beam on Winkler medium

Various alternative techniques (Selvadurai, 1979) have been used by different researchers for the analysis of this finite beam problem such as relaxation technique, iterative methods, graphical successive approximation procedure, integral transform techniques, influence line methods, finite difference solution, Green's function approach, invariant imbedding techniques, semi-empirical method, soil line method, etc.

Hetenyi classifies beams (length L) on Winkler media into three groups based on the dimensionless parameter  $\lambda L$ : (i) Short beams ( $\lambda L < \pi/4$ ) (ii) Beams of medium length ( $\pi/4 < \lambda L < \pi$ ) and (iii) Long beams( $\lambda L > \pi$ ).  $\lambda$  defines the curvature of the deflected shape of the beam and the rate at which the effects of external loads diminish along the length of the beam. The short beam can be considered as a rigid footing. Beams of medium length are flexible beams where appropriate analysis is necessary. For long beams, the length is large enough so that the effect of end conditioning forces can be neglected and computations become simplified. Analytical techniques for infinite beam can thus be applied.

#### Beam on Two-Parameter Elastic Medium

Filonenko-Borodich (1940), Pasternak (1954), and Vlazov and Leontiev (1966) present details of a general method of analysis for finite beams resting on two-parameter soil medium. The basic solutions for the infinite beam subjected to concentrated force or moment can be solved in closed form in terms of elementary functions. Techniques such as the method of initial parameters and the method of superposition can then be effectively used in the solution of the finite beam problem.

TO ACCESS ALL THE **45 PAGES** OF THIS CHAPTER, Visit: <u>http://www.eolss.net/Eolss-sampleAllChapter.aspx</u>

#### Bibliography

ACI Committee 336 (1966). Suggested design procedures for combined footings and mats, *ACI Journal*, 63(10), 1041-1057. [This paper presents design methods for combined footings and mat foundations]

Ahmad, S. and Al-Hussaini, T.M. (1991) Simplified design for passive isolation by open and in-filled trenches, Journal of Geotechnical Engineering, *ASCE*, 117(1), 67-88. [This paper presents simple design methods for passive vibration isolation using open and in-filled trench barriers]

Ahmad,S., Al-Hussaini, T.M. and Fishman,K.L. (1996) Investigation on Active Isolation of Machine Foundations by Open Trenches, Journal of Geotechnical Engineering, *ASCE*, 122(6), 454-461. [This paper presents simple design methods for active vibration isolation using open trench barriers]

Al-Hussaini, T.M. and Ahmad,S. (1996) Active Isolation of Machine Foundations by In-Filled Trench Barriers, *Journal of Geotechnical Engineering. ASCE*, 122(4), 288-294. [This paper presents simple design methods for active vibration isolation using in-filled trench barriers]

Al-Hussaini, T.M., Ahmad, S. and Baker J.M. (2000). Numerical and experimental studies on vibration screening by open and in-filled trench barriers, Wave 2000, Chow and Schmid (eds), Balkema, Rotterdam, 241-250. [This paper summarizes numerical and experimental research conducted at University at Buffalo on vibration reduction using open and in-filled trench barriers]

Al-Hussaini, T.M. and Iqbal, A. (1998) SSI effects on seismic response of tall buildings on mat foundations, Proc. 12<sup>th</sup> Engineering Mechanics Conference (CD-ROM), H. Murakami and J.E. Luco (Editors), 466-469. [This paper presents numerical study on effects of dynamic soil-structure interaction on seismic forces on tall buildings on mat foundations]

Al-Hussaini, T.M., Zayas, V.A., and Constantinou, M.C., (1994), Seismic isolation of multi-story frame structures using spherical sliding isolation systems, Technical Report No. NCEER 94-0007, National Centre for Earthquake Engineering Research, State University of New York at Buffalo. [This report presents detail results of experimental and analytical studies on seismic response of base isolated building models using spherical sliding isolation systems]

ASCE (2005) *Minimum design loads for buildings and other structures*, ASCE/SEI 7-05, American Society of Civil Engineers. [This book provides methods to determine various loads acting on buildings and other structures in detailed manner suitable for inclusion in building codes and other documents]

Aschenbrenner, R. (1967) Three dimensional analysis of pile foundations, *Journal of Structure Div.*, *ASCE*, 93(1), 201-219. [This paper presents a three-dimensional method of analysis developed for pile foundations supported by soil strata through axial and lateral resistance]

Boussinesq, J. (1885). *Application des Potentiels a l'Etude de l'Equilibre et du Mouvement des Solides Elastique*, Gauthier-Villars, Paris. [This book presents analytical procedures for the computation of stress and strains produced in the interior of a elastic solid, due to forces exerted on a small part of their surface or their interior]

Bowles, J.E. (1997). *Foundation Analysis and Design*, McGraw-Hill, Singapore, 5<sup>th</sup> Edition. [Text book on foundation analysis and design procedures]

Broms, B.B. (1964) Lateral Resistance of Piles in Cohesive Soils, *JSMFD.*, *ASCE*, vol. 90, SM2: 27-63. [This paper presents procedure to compute the lateral capacity of piles in cohesive soils]

Butterfield, R. and Banerjee, P.K. (1971) The problem of pile cap, pile group interaction *Geotechnique*, 21(2), 135-141. [The Paper presents an elastic analysis using integral equation method to study the interaction of pile groups and pile cap with the supporting ground]

Celebi, M. and Crouse, C.B. (2001) Recommendations for soil structure interaction (SSI) instrumentation, COSMOS Workshop on structural instrumentation, Emeryville, Ca. [This workshop proceedings recommendations and current status of SSI experiment]

Clouteau D. and Aurby, D. (2001). Modification of ground motion in dense urban areas, *J. Comput. Acoust.*, 6, 1659-1675. [This paper presents a numerical method employing boundary element to analyze the effect of building distributions and site conditions on the seismic field].

Clouteau, D., Arnst, M., Al-Hussaini, T.M. and Degrande, G. (2005) Freefield vibrations due to dynamic loading on a tunnel embedded in a stratified medium, *Journal of Sound and Vibration*, 283, 173-199. [This paper presents an efficient and modular numerical prediction model using boundary element method and finite element method to predict vibration and re-radiated noise in adjacent buildings from excitation due to metro trains in tunnels]

Clouteau D., Ishizawa, O.and Mezher, N. (2002). Seismic wave propagation in a random city, 7<sup>th</sup> National Conf. on Earthquake Eng., Boston. [This paper presents results from 3D boundary-element method computations to characterize site-city interaction effects]

Das, B.M. (2007) *Principles of Foundation Engineering*, Cengage Learning, India. [Text book on geotechnical aspects of foundation design]

Davies, T.G. (1992) Soil-Structure Interaction, course notes, workshop on computer aided designs in Geotechnical Engineering, Asian Institute of Technology, Bangkok. [These are lecture notes on soil-structure interaction]

STRUCTURAL ENGINEERING AND GEOMECHANICS - Soil-Foundation-Structure Interaction Analysis - Tahmeed M. Al-Hussaini

Davisson, M.T. and Gill, H.L. (1963) Laterally Loaded Piles in a Layered Soil System, *J.S.M.F.D.*, *ASCE*, vol. 89, SM3: 63-94. [This paper presents the effect of a two-layer soil system on the behavior of a laterally loaded pile]

Degrande, G., Clouteau, D., Othman, R., Arnst, M., Chebli, H. Klein, R., Chatterjee, P. and Janseens, B. (2006) A numerical model for ground-borne vibrations from underground railway traffic based on a periodic finite element-boundary element formulation, *Journal of Sound and Vibration*, 293, 645-666. [This paper presents a numerical model to predict vibrations in the free field from excitation due to metro trains in a shallow tunnel in Paris and a deep tunnel in London.]

Dobry, R. and Gazetas, G. (1988). Simple method for dynamic stiffness and damping of floating pile groups, *Geotechnique*, 38(4), 82-93. [This paper presents simple analytical solutions for computing the dynamic impedances of floating rigidly-capped pile groups with due consideration to pile-soil-pile interaction]

FEMA (2005). Improvement of inelastic seismic analysis procedures, FEMA 440, Federal Emergency Management Agency, Washington, D.C. [This document presents detail assessment of existing nonlinear static procedures for the seismic analysis and evaluation of structures and presents suggestions for improvement of these procedures]

FEMA (2000). Prestandard and commentary for the seismic rehabilitation of buildings, FEMA 356, Federal Emergency Management Agency, Washington, D.C. [This Prestandard serves as a nationally applicable tool for design professionals, code officials, and building owners undertaking the seismic rehabilitation of existing buildings]

Filonenko-Borodich, M.M. (1945). A very simple model of an elastic foundation capable of spreading the *load*, Sb. Tr. Mosk. Elektro Inst. Inzh. Trans No.53 Transzheldorizdat (in Russian). [This paper presents a two parameter model to account for continuity of soil medium using springs]

Gazetas, G. (1991) *Foundation Vibrations*, Chapter 15 in *Foundation Engineering Handbook*, second edition edited by H.Y.Fang, Chapman and Hall, New York, 553-593. [This book chapter deals with the vibratory response of foundations to applied loads such as those produced by machines]

Gorbunov-Posadov, M.I. and Serebrjanyi, R.V. (1961). Design of structures on elastic foundation, Proc. 5<sup>th</sup> Int. Conf. Soil Mech. Found. Eng., Vol I, 643-648. [This paper presents analytical solutions to estimate deflection and moments for the design of beams and slabs on elastic foundation]

Haupt, W.A. (1981) "*Model tests on screening of surface waves.*" Proc. 10<sup>th</sup> International Conference on Soil Mechanics and Foundation Engineering, Stockholm, 3, 215-222. [This paper presents experimental results from laboratory tests in model scale on the vibration isolation effect of various measures (concrete wall, open trench, bore holes) in the ground]

Hetenyi, M. (1946). *Beams on Elastic Foundation*, University of Michigan Press, Ann Arbor, Michigan. [This book presents analytical solutions for elastically supported beams]

Hrennikoff, A. (1950). Analysis of pile foundations with batter piles, *Trans. ASCE*, Vol. 115, 351-389. [This paper presents method of analysis for pile foundations with batter piles]

Kaynia, A.M. and Kausel, E. (1982) Dynamic Stiffness and Seismic Response of Pile Groups, Research Report R82-03, Massachussets Institute of Technology, Cambridge. [This report presents a formulation for estimating the dynamic stiffness and seismic response of pile groups in layered semi-infinite media.]

Kham, M., Semblat, J.F., Bard, P.Y. and Dangla P. (2006), Seismic site-city interaction: main governing phenomena through simplified numerical models, *Bulletin of the seismological society of America*, 96(5), pp. 1934-1951. [This paper presents 2D boundary-element method analysis results for the study of seismic site-city interaction for two simplified site-city configurations]

Konagai, K. and Ahsan, R. (2002). Simulation of nonlinear soil-structure interaction on a shaking table, *Journal of earthquake engineering*, 6(1), 31-51. [This paper presents a new method to simulate non-linear soil-structure interaction effects in shaking table tests]

Kraft, L.M., Kagawa, T. and Ray, R.P. (1981) Theoretical *t-z* curves, *Journal Geotech. Eng. Div.*, ASCE, GT 11, 1543-1561. [This paper presents a theoretical procedure to generate *t-z* curves for predicting pile movements under axial load]

STRUCTURAL ENGINEERING AND GEOMECHANICS - Soil-Foundation-Structure Interaction Analysis - Tahmeed M. Al-Hussaini

Kramer, S.L. (1996) *Geotechnical Earthquake Engineering*, Prentice-Hall, Inc., NJ. [This is a resourceful textbook on various geotechnical aspects of earthquake engineering]

Luco, J.E., Trifunac, M.D. and Wong, H.L. (1986) Soil-Structure interaction effects on forced vibration tests, Report 86-05, Dept. of Civil Engg., University of Southern California, Los Angeles. [This report presents experimental and analytical studies of the effects of soil-structure interaction on the response of a structure during forced vibration tests]

Makris, N. and Gazetas, G. (1992). Dynamic pile-soil-pile interaction Part II: Lateral and seismic response, *Earthquake Engineering and Structural Dynamics*, 21, 145-162. [This paper proposes a simplified three - step procedure using dynamic Winkler model for estimating the dynamic interaction between two vertical piles, subjected either to lateral pile - head loading or to vertically - propagating seismic S - waves]

Mindlin, R.D. (1936) "Force at a point in the interior of a semi-infinite solid", *Physics* 7: 195-202. [This paper presents analytical solutions for force in a semi-infinite solid]

Miranda, E. (1991) Seismic evaluation and upgrading of existing buildings, Ph.D. Dissertation, University of California at Berkeley. [This thesis is related to conducting reliable assessments of vulnerability of existing buildings and effective ways to upgrade hazardous structures]

Mylonakis, G. and Gazetas, G. (2000) Seismic soil-structure interaction: beneficial or detrimental?, *Journal of Earthquake Engineering*, 4(3), 277-301. [This paper re-explores the role of soil-structure interaction (SSI) in the seismic response of structures using recorded motions and theoretical considerations]

Pasternak, P.L. (1954). On a new method of analysis of an elastic foundation by means of two foundation constants, Gosudarstvennoe Izdatelstro Liberaturi po Stroitelstvui Arkhitekture, Moscow (in Russian). [This paper presents a two parameter model to account for continuity of soil medium using springs]

Poulos, H.G. and Davis, E.H. (1980) *Pile foundation analysis and design*, John Wiley & Sons, Inc., New York. [This text book is a comprehensive treatment on methods of analysis for the design of pile foundations]

Reese, L.C. (1977). Laterally Loaded Piles: Program Documentation, *J. Geot. Eng.* Div., ASCE, 103(4), 287-305. [The documentation is presented for the computer program COM622, using finite difference method, which solves for the deflection and bending moment of a pile under lateral loading as a function of depth]

Selvadurai, A.P.S. (1979). *Elastic Analysis of Soil-Foundation Interaction*, Developments in Geotechnical Engineering Vol.17, Elsevier, Amsterdam. [This book is a valuable reference for researchers interested in the elastic analysis of soil-foundation interaction]

Shield, R.T. and Anderson, C.A. (1966). Some least work principles for elastic bodies, Z. Angew Math. *Phys.*, 17, 663-676. [This paper deals with the minimum energy characterization of Saint Venant's solutions]

Skempton, A.W. (1951) The Bearing Capacity of Clays, Proc. Building Research Congress, London, Vol.1,180–189. [This paper provides theoretical and experimental evidence on the value of Nc for bearing capacity of clays]

Stewart, J.P., Comartin, C. and Moehle, J.P. (2004) Implementation of soil-structure interaction models in performance based design procedures, Proc. 3<sup>rd</sup> UJNR Workshop on Soil-Structure Interaction, Menlo Park, California. [This publication deals with the use of soil-structure interaction models in design]

Timoshenko, S.P. and Goodier, J.N. (1970). *Theory of Elasticity*, McGraw-Hill, New York, 3<sup>rd</sup> Edition. [This is a classic text book on the theory of elasticity as applicable to the mechanics of solids]

Todorovska, M.I. (2002). Full-scale experimental studies of soil-structure interaction, *ISET Journal of earthquake technology*, 39(3), 139-165. [This paper presents a review of the full-scale experimental studies of soil-structure interaction]

Vlazov, V.Z. and Leontiev, U.N. (1966). Beams, Plates and Shells on Elastic Foundations, Israel Program for Scientific Translations, Jerusalem (translated from Russian). [This publication gives solutions to a large number of problems of beams, plates and shells on elastic foundations]

Winkler, E. (1867). *Die Lehre von der Elastizitat und Festigkeit*, Dominscus, Prague. [This is a text book on theory of elasticity and strength of materials, and presents the first solutions for elastic beam on deformable foundation]

Wolf, J.P. (1994) *Foundation vibration analysis using simple physical models*, Prentice-Hall, NJ. [Offering a strength-of-materials approach to foundation dynamics, this book shows how to use such simple physical models (cones, lumped-parameter models, and prescribed wave patterns in the horizontal plane) for analysis of foundation vibration problems]

Woods, R.D. (1968) Screening of surface waves in soils, *J. Soil Mech. Found.* Div., ASCE, 94(4), 951-979. [This paper presents results from field model tests to determine the effectiveness of trenches in shielding against vibrations transmitted through the ground]

Zaman, M. (1991) *Lecture notes on Soil-Structure Interaction*, Department of Civil Engineering, University of Oklahoma. [These are detailed lecture notes of graduate course on soil-structure interaction]

#### **Biographical Sketch**

Tahmeed M. Al-Hussaini is professor of civil engineering department at Bangladesh University of Engineering and Technology (BUET). He obtained his PhD from State University of New York at Buffalo, USA in 1992, Masters Degree at Asian Institute of Technology, Bangkok in 1987 and Bachelor's degree from BUET in 1984. In the US, he was involved in NSF and NCEER funded research projects dealing with wave barriers for reduction of ground vibration and seismic response of base-isolated structures. Working with Earthquake Protection Systems of USA, he gained research and practical experience in seismic isolation. He joined BUET as faculty member in 1994. He was a visiting research scientist at Ecole Centrale Paris in France during 2001 and 2002 for the European project on "Control of Vibrations from Underground Railway Traffic (CONVURT)". Dr. Al-Hussaini received specialized training on Seismology in China and Italy. Dr. Al-Hussaini had a major role in the planning and design of the digital seismic instrumentation project (first of its kind in Bangladesh) for Jamuna Bridge, which has been installed in 2003. He has been appointed a Regular Associate of the Abdus Salam International Centre for Theoretical Physics (ICTP) in Trieste, Italy for 2005-2010. He is currently conducting joint collaborative research with ICTP for the deterministic seismic hazard assessment for Bangladesh. He worked as a technical expert member in the committee for preparing specifications for establishing four modern seismological observatories in Bangladesh. He is the vice-president of Bangladesh Earthquake Society since 2008. He is a Member of TC4 Committee for Earthquake Geotechnical Engineering, International Society for Soil Mechanics and Geotechnical Engineering. He has been in charge of making major revisions to the existing seismic design provisions of the 1993 Bangladesh national building code. His main research interests include BEM/FEM analysis in geomechanics and structural dynamics, wave propagation, vibration isolation, seismic hazard and vulnerability assessment, dynamic response of structures, soil-structure interaction, slope stability, disaster mitigation and seismic code provisions.